

Management Journal

Under Trusted, Over Trusted, or Just Right? The Fairness of (In)congruence between Trust Wanted and Trust Received

Journal:	Academy of Management Journal
Manuscript ID	AMJ-2018-0334.R3
Manuscript Type:	Revision
Keywords:	Trust < Attitudes, Cognitions, and Affect < Organizational Behavior < Topic Areas, Justice/fairness < Attitudes, Cognitions, and Affect < Organizational Behavior < Topic Areas, Behavior (General) < Behavior < Organizational Behavior < Topic Areas
Abstract:	The nascent literature on feeling trusted has focused on the notion that it is a benefit to employees and their organizations, with several studies demonstrating a link to improved job performance. It is not surprising, therefore, that the prevailing assumption is employees will react positively when their supervisors trust them more as opposed to less. Recent research, however, suggests the benefits of feeling trusted are accompanied by strains, which some employees may be unwilling to bear. Drawing on seminal theorizing on fairness, we propose that employees will perceive their supervisors as being more mindful of their needs—acting more fairly—when there is a fit between trust wanted and trust received, even when the fit is at low levels of trust. By extension, when trust received exceeds or falls short of an employee's desire for trust, the employee should perceive the supervisor as less fair. We build a model in which the overall fairness perceptions resulting from the trust wanted–received interplay influence employee performance. Our model is supported by a multi-source, three-wave field study and an experiment.

SCHOLARONE[™] Manuscripts

Under Trusted, Over Trusted, or Just Right? The Fairness of (In)Congruence between Trust Wanted and Trust Received

Michael D. Baer Arizona State University mikebaer@asu.edu

Emma L. Frank University of Georgia emma.frank@uga.edu

Fadel K. Matta University of Georgia fmatta@uga.edu

Margaret M. Luciano Arizona State University margaret.luciano@asu.edu

Ned Wellman Arizona State University ned wellman@asu.edu

UNDER TRUSTED, OVER TRUSTED, OR JUST RIGHT? THE FAIRNESS OF (IN)CONGRUENCE BETWEEN TRUST WANTED AND TRUST RECEIVED

ABSTRACT

The nascent literature on feeling trusted has focused on the notion that it is a benefit to employees and their organizations, with several studies demonstrating a link to improved job performance. It is not surprising, therefore, that the prevailing assumption is employees will react positively when their supervisors trust them more as opposed to less. Recent research, however, suggests the benefits of feeling trusted are accompanied by strains, which some employees may be unwilling to bear. Drawing on seminal theorizing on fairness, we propose that employees will perceive their supervisors as being more mindful of their needs—acting more fairly—when there is a fit between trust wanted and trust received, even when the fit is at low levels of trust. By extension, when trust received exceeds or falls short of an employee's desire for trust, the employee should perceive the supervisor as less fair. We build a model in which the overall fairness perceptions resulting from the trust wanted—received interplay influence employee performance. Our model is supported by a multi-source, three-wave field study and an experiment.

Feeling trusted—the sense that another party accepts vulnerability to an individual's actions—is a socioemotional resource that conveys to employees they are valued and perceived positively (Baer, Dhensa-Kahlon, Colquitt, Rodell, Outlaw, & Long, 2015; Brower, Lester, Korsgaard, & Dineen, 2009; Lau, Lam, & Wen, 2014). The literature has focused on the notion that feeling trusted is a benefit to employees and their organizations, with several studies demonstrating a link to improved job performance (Brower et al., 2009; Deutsch Salamon & Robinson, 2008; Lau et al., 2014). Accordingly, it is intuitive that scholars have suggested supervisors should allocate as much trust as possible to their employees (Kahn, 1990; Lawler, 1992; Mishra & Mishra, 2012; Pfeffer, 1998; Spreitzer & Mishra, 1999). Likewise, it would be natural to assume that employees will positively perceive supervisors who provide higher levels of trust (Skinner, Dietz, & Weibel, 2014).

Despite the intuitiveness of this assumption, we propose it may be incomplete and inaccurate. This assumption is predicated on the conceptualization of trust as an *intention* based

Academy of Management Journal

on positive expectations (Mayer, Davis, & Schoorman, 1995). In practice, however, a supervisor's trust manifests to employees as *behaviors*, such as relying on their judgments and abilities or depending on them for assistance with important issues (Brower, Schoorman, & Tan, 2000; Spreitzer & Mishra, 1999). Consequently, the benefits of being trusted can be accompanied by significant demands on employees' time and energy (Baer et al., 2015). Although many employees likely accept these tradeoffs, might some employees want a lower level of trusting behaviors? If so, how might these employees react to a supervisor who, despite their preferences, exhibits a high level of trust in them? If all employees do not want a high level of trusting behaviors, then the match (or mismatch) between the amount they want and the amount they receive may have important implications, regardless of the absolute level of trust received.

We propose that insight into these dynamics may live in a "forgotten" thread from seminal theorizing on the fairness of resource allocations (Deutsch, 1975; Leventhal, 1976a). Foundational theorizing by Deutsch and Leventhal posited that employees rely on three rules when evaluating the fairness of distributions: the equity rule, wherein higher performers receive a higher allotment, the equality rule, wherein all employees receive the same allotment, and the need rule, wherein allotments are determined by employees' idiosyncratic needs. Current recommendations regarding trust are implicitly based on the equity and equality rules. This is not terribly surprising, given that the need rule has been "lost in the shuffle" in fairness research (Conlon, Porter, & Parks, 2004; Rupp, Shapiro, Folger, Skarlicki, & Shao, 2017). Yet, Deutsch and Leventhal argued that the equity and equality rules are insufficient for explaining employee reactions to socioemotional resources, such as trust. Reflecting on the unique case of these resources, Deutsch (1975: 147) noted, "To allocate resources equally or according to the relative contributions of its members rather than according to need would obviously be disruptive of any group that has a primary concern for the development and welfare of its members."

Drawing from this seminal theorizing, we propose that a mismatch in trust levels will result in a sense of unfairness because it signals a failure to follow the need rule—to be considerate and mindful of an employee's needs. Building on this proposal, we suggest that the perceived fairness of a supervisor's trusting behaviors is determined by congruence between the amount the recipient wants and the amount that is received. For an employee who desires a lower level of trusting behaviors, a supervisor who provides a lower level might be perceived as more considerate—and therefore more fair—than a supervisor who provides a high level. Given that research has assumed employees want a high level of trusting behaviors, current theorizing does not provide insight into the notion that employees might perceive a lower level as fair, nor that they might perceive a lower level as fairer than a high level. Our proposal also introduces the notion that employees might feel *over* trusted. To emphasize the organizational relevance of these dynamics, we explore the impact of trust (in)congruence on employees' task performance and citizenship behavior, through overall fairness.

Our research makes several contributions to the nascent literature on being trusted, as well as to the fairness and person–environment (P-E) fit literatures. An exclusive consideration of received trust levels—while ignoring potential variation in wanted trust levels—is likely to have produced an incomplete and incorrect consensus on the dynamics of being trusted. By identifying the (in)congruence between trust wanted and received, our investigation provides a clearer understanding of how employees experience the receipt of trust and how it affects their performance. Our investigation is facilitated by our focus on supervisors' trusting *behaviors*, which is a departure from the literature's focus on trusting *intentions* (McEvily & Tortoriello, 2011). When trust is conceptualized and operationalized as an intention based on positive

Academy of Management Journal

expectations, it is intuitive that employees would uniformly desire their supervisor's trust. When examined as a behavior, it becomes apparent why some employees would have varying desires for trust. Our approach extends the literature by demonstrating that some employees do feel over trusted and that they hold their supervisors responsible for that situation.

Our research also contributes to the fairness literature. Although early theorizing on fairness acknowledged that needs factor heavily into employees' fairness perceptions, this notion has resided in the background of the fairness literature. As a recent review observed, our understanding of what constitutes fair distributions "may have inadvertently yet inappropriately narrowed over the decades" (Rupp et al., 2017: 928; see also Conlon et al., 2004; Törnblom & Kazemi, 2015). We suggest that a complete and accurate understanding of being trusted requires that the role of need consideration from early fairness theorizing be brought back to the foreground. Our results provide evidence that, as proposed by Deutsch and Leventhal, socioemotional resources are evaluated against the need rule, suggesting that future research may similarly benefit by considering allocation rules other than equity and equality.

Although our primary contributions are to the trust and fairness domains, we also contribute to the P-E fit literature. To date, person–supervisor fit research has been centered on "the match between employees' characteristics and those of their supervisor" (van Vianen, 2018: 80). Given the person–supervisor fit literature's focus on matching characteristics, this research does not provide sufficient insight into whether a deficiency or excess of socioemotional resources will be perceived as unfair. We extend the fit literature by providing experimental evidence that the effects of trust (in)congruence do not influence employee performance through the mechanisms that are traditionally invoked in the P-E fit literature, thereby demonstrating the value of introducing overall fairness into this literature. Likewise, although needs play a prominent role in both early theorizing on justice rules and continued research on P-E fit, the two literatures have developed in ways that have neglected need *consideration*. Specifically, the P-E fit literature addressing needs has fixated on need *fulfillment*, whereas the justice literature has largely relegated needs to the background. When integrating these perspectives through the lens of the need rule, we demonstrate that the mere consideration of needs (regardless of the *fulfillment* of basic needs for competence, autonomy, and relatedness) is enough to "move the needle" on employees' fairness perceptions. In the sections that follow, we outline these theoretical contributions as well as the practical implications of our work.

THEORY DEVELOPMENT

Trusting Behaviors Versus Trusting Intentions

Trust is a willingness, or intention, to accept vulnerability to another individual (Mayer et al., 1995; Rousseau, Sitkin, Burt, & Camerer, 1998). A supervisor's trusting *intentions* are not readily apparent, given that they are an internal phenomenon (Lau & Lam, 2008). Accordingly, employees must infer the level of their supervisor's trust by observing the supervisor's trusting *behaviors* (Baer et al., 2015; Spreitzer & Mishra, 1999). Addressing this notion, Skinner et al. (2014: 218) argued that trusting behaviors are the "only credible demonstration of trust and hence its definitional realization." As a supervisor engages in behaviors that evidence a willingness to be vulnerable, employees receive data on the extent to which they are trusted (Brower et al., 2000; Lewicki & Bunker, 1996). For example, employees who are regularly asked to provide input on important projects, are relied on to represent the supervisor in meetings, or are depended upon for their skills and abilities are likely to interpret these behaviors as a signal of the supervisor's trust (Gillespie, 2011; Mayer et al., 1995). Conversely, employees who are rarely asked to provide assistance with important tasks are likely to conclude that the supervisor does not have a high level of trust in them.

Whereas research on trusting focuses on the intentions of the trustor, research on being trusted necessarily focuses on behaviors that demonstrate those intentions to the trustee (Brower et al., 2000). Drawing on this distinction, we define *trust wanted* as the extent to which an employee desires a supervisor to engage in trusting behaviors. The assumption in the literature that employees desire a high level of trust stems from the focus on trust as an intention rather than on how it manifests to employees—as behaviors. It is likely that virtually all employees would indicate that they want their supervisors to have positive, confident expectations of their behavior (e.g., Rousseau et al., 1998). Yet, in practice, these positive expectations are inextricably linked to trusting behaviors, which employees may not uniformly want.

Supervisors express trust with behaviors such as requiring employees to extend themselves, asking them to weigh in on important decisions, or relying on them for assistance with critical tasks (Baer et al., 2015; Gillespie, 2011; Mayer et al., 1995; Mishra & Mishra, 2012; Spreitzer & Mishra, 1999). Although these trusting behaviors are beneficial to employees via a sense of pride (Baer et al., 2015) and increased self-esteem (Lau et al., 2014), Baer et al. (2015) found that these behaviors also contributed to significant strains for trusted employees, namely increased workload and concerns about maintaining a positive reputation. Lower trust wanted might also stem from weak self-efficacy (Skinner et al., 2014) or individual differences in the ability to handle the responsibilities that accompany trusting behaviors (Baer et al., 2015). In sum, it is likely that some employees will not want a high level of trust and, consequently, may react negatively when a supervisor's trusting behaviors exceed their preferences.

Overall Fairness and the Need Rule

Seminal theory on fairness (Deutsch, 1975; Leventhal, 1976a) provides a helpful lens for understanding those reactions, including the downstream effects on employee performance. Recent work has reiterated that *overall fairness* is a global evaluative judgment of the supervisor's adherence to accepted rules for allocating resources (for reviews see Ambrose, Wo, & Griffith, 2015; Colquitt & Rodell, 2015; Cropanzano, Fortin, & Kirk, 2015). Deutsch and Leventhal argued that individuals generally rely on equity, equality, and need rules to form this evaluation. Despite this early work emphasizing three rules, the fairness literature has focused almost exclusively on the notion that employees evaluate fairness against the equity rule (for reviews see Rupp et al., 2017; Törnblom & Kazemi, 2015). Reflecting on this point, Rupp et al. (2017: 928) summarized, "nearly all contemporary treatments of distributive justice consider outcomes to be fair when they have been distributed <u>equitably</u>" (underlining in original).

A return to seminal theorizing on fairness suggests that a critical element of the perceived fairness of distributions is whether they "fit the recipient's desires" (Leventhal, 1976a: 125). Delving into this notion, Deutsch (1975) argued that members of a group have varying needs that are unlikely to be met if resources are solely allocated according to what is equitable or equal. He emphasized that this is particularly true of socioemotional resources. For example, if a supervisor only offered care and concern to the highest performers, many employees might never receive these relational resources. Additionally, consider a supervisor who, based on her positive expectations of their behavior, allocates high-profile but challenging assignments to two highperforming employees. According to the equity and equality rules, the allocation of these assignments should be perceived as fair. However, what if one employee does not want the highprofile assignment that resulted from his supervisor's trust? Although the trusting behavior is both equitable and equal, it also indicates a lack of concern for the employee's preferences. Consequently, it is not surprising Deutsch and Leventhal argued that if a supervisor is concerned with an employee's development and well-being, "need will be the dominant principle of distributive justice" (Deutsch, 1975: 143).

This early work on need rule adherence largely focused on the allocator's perspective, detailing when and why a supervisor might rely on a particular distribution rule. For example, Leventhal's work on "needs-matching distributions" primarily addressed the notion that supervisors could avoid wasting their own limited resources by matching resource distributions to needs (Leventhal, 1976a, 1976b, 1980; Leventhal, Karuza, & Fry, 1980). Despite focusing on the allocator, this work highlighted that need rule adherence is essential because employees evaluate fairness against this rule, with the assessment having critical implications for their continued contributions to group success. Given that the fairness literature has largely ignored the need rule, has focused on economic resources, or has centered on the allocator's assessment of needs, our theorizing constitutes a novel and useful extension to prior work.

Trust Wanted and Received—Deficiency and Excess Versus Fit

We first contrast situations of deficient trusting behaviors received with situations in which there is fit between trust wanted and received. The implications of a deficiency in desired resources flow naturally from the literature, so we discuss those only briefly before turning to situations of excess and fit. Definitionally, trusting behavior is a discretionary act of risk taking (Mayer et al., 1995). When trust received is lower than trust wanted, employees are likely to interpret that deficiency as an avoidable failure to be mindful of their needs, thereby violating the need rule underlying fairness perceptions. Consequently, employees who receive fewer trusting behaviors than they want should perceive the supervisor as less fair.

We now shift to the impact of excess trust received, in comparison to fit between trust wanted and received. The literature has only recently addressed the notion that receiving trusting behaviors might be detrimental. In a conceptual article, Skinner et al. (2014: 214) proposed that employees might desire a lower level of trust because trusting behaviors come with strings attached, noting that "to be trusted constrains the choices of the trust recipient and can be

unwelcome." To date, the only empirical research exploring potential downsides of trust focused on the strains that stemmed from higher absolute levels of feeling trusted (Baer et al., 2015). Although this research indicates that feeling trusted may be stressful, it provides little insight into how employees might react to the person who supplies those trusting behaviors.

Trust received is typically characterized as a beneficial resource (Lawler, 1992; Mayer et al., 1995; Mishra, 1996; Pfeffer, 1998). Given that recipients generally perceive that more benefits are fairer than less (Brockner & Wiesenfeld, 1996; Colquitt et al., 2013), the receipt of trusting behaviors—an ostensibly valuable socioemotional resource—should increase perceptions of fairness. When considered through the lens of the need rule, however, employees might perceive the receipt of excess trusting behaviors as a failure to be mindful of their individual needs—a violation of the need rule. For example, consider an employee who does not want a high level of trust, perhaps due to individual differences or a desire to avoid additional responsibilities (Skinner et al., 2014), yet still receives a high level of trusting behaviors from the supervisor. Although those behaviors likely carry some benefits, such as pride (Baer et al., 2015) or organization-based self-esteem (Lau et al., 2014), they violate the need rule because they do not "fit the recipient's desires" (Leventhal, 1976a: 125).

In contrast, when trust received matches trust wanted, employees are likely to interpret this congruence as the supervisor being aware of and attentive to their preferences. Importantly, fit at both high–high *and* low–low levels of trust wanted–trust received should be preferable to conditions of both deficiency and excess. To illustrate, again consider the employee who, for a variety of reasons, might desire a lower level of trusting behaviors. From this employee's perspective, the provision of a lower level of trusting behaviors shows consideration for the idiosyncratic desire for that resource. Theorizing on the equity and equality rules does not

provide insight into this notion. Indeed, through the lens of those rules, a low level of trusting behaviors may be considered unfair. In contrast, through the lens of the need rule, the supervisor has acted more fairly than if she had provided a high level of trusting behaviors. From a fairness standpoint, congruence between trust wanted and trust received—even at low–low levels should be more beneficial than deficiency and excess.

Hypothesis 1: Incongruence between trust wanted and trust received will be negatively related to perceptions of overall fairness, such that overall fairness will be lower when there is a deficiency or excess of trust received.

Trust Wanted and Received—Comparing Fit at High-High versus Low-Low

Although we theorize that fit at all levels of trust wanted and trust received is preferable to deficiency and excess, there is reason to believe that high–high and low–low fit will not be perceived as equally fair. Scholars have argued that a foundational element of fairness is a *conscious* effort to consider another person's needs, noting that employees are assessing whether supervisors are "trying to be fair" (Folger & Cropanzano, 1998: 191; see also Folger & Cropanzano, 2001). We draw on this proposal to argue that trust wanted–received fit achieved through more concerted effort (high–high fit) will be perceived more fairly. Put differently, supervisors are likely to receive more credit for satiating a salient need for trust (by engaging in trusting behavior) than for being considerate of an employee's low need through inaction.

In line with this proposal, Ross (1977: 196) posited that the typical person "attends to actions or occurrences in forming inferences but neglects to consider the information conveyed when particular responses or events do not occur." Scholars have built on this notion to argue that behavior, in comparison to a lack of behavior, tends to have more informational value and is more likely to affect subsequent perceptions (Cioffi & Garner, 1996; Fazio, 1987; Nisbett & Ross, 1980; Pyszczynski & Greenberg, 1987). Thus, the action required of a supervisor to achieve high–high fit may be more strongly related to perceptions of overall fairness than is the

relative inaction inherent in low-low fit. High trust wanted indicates that the employee actively desires the responsibilities that trusting behaviors entail. High trust received requires the supervisor to engage in trusting behaviors—to "go out on a limb" to provide the employee with a desired resource. Because high trust received is more effortful, employees with high trust wanted–high trust received fit should be more likely to perceive that the supervisor is actively considering their need and, therefore, behaving fairly.

In comparison, low-low fit requires less concerted effort from the supervisor, making it a less salient indicator of supervisor's effortful need consideration. In comparison to inaction, action contains more concrete information, thereby increasing the likelihood it affects subsequent perceptions (Nisbett & Ross, 1980; Ross, 1977). For example, whereas an employee might interpret a supervisor's lack of criticism as approval, the employee is almost certain to interpret a supervisor's praise as approval. Likewise, consider an employee who wants a low level of trust and the supervisor does not ask him to handle important issues on her behalf. This could be interpreted as an active consideration of that employee's preferences, but it might also reflect that the supervisor simply did not have an important issue that needed to be handled. Given that the supervisor did not necessarily have to devote thought or effort into matching the employee's preference, the trust wanted-trust received fit may be perceived as somewhat less consideration, relative to fit at high levels. In contrast, if an employee wants and receives the opportunity to handle important issues on the supervisor's behalf, the employee should be more likely to interpret that action as a more conscious consideration of his need, relative to fit at low levels. In sum, we propose that employees are more likely to interpret high-high fit as a supervisor "trying to be fair," suggesting the supervisor should be considered fairer than a supervisor who is mindful of employee needs through relative inaction.

 Hypothesis 2. Perceptions of overall fairness will be higher when trust wanted and trust received are both high compared to when trust wanted and trust received are both low.

Overall Fairness and Employee Performance

Scholars' and organizations' interest in overall fairness has, in large part, been driven by its beneficial impact on organizationally relevant outcomes such as task performance and citizenship behavior. Much of this work has focused on the notion that overall fairness exerts these effects through a social exchange process (for narrative and quantitative reviews see Colquitt et al., 2013 and Colquitt & Zipay, 2015). Effective social exchange relationships depend on both parties' sense that the unspecified favors and benefits they are providing will eventually be repaid (Blau, 1964). These relationships are inherently risky, as the unspecified nature of the favors and benefits creates the possibility that the parties might take advantage of one another (Lind, 2001). Fairness is an indicator that supervisors are likely to engage in an even-handed exchange of benefits with the employee (Organ, 1990), thereby increasing the likelihood that employees will enter into an exchange relationship (Cropanzano, Anthony, Daniels, & Hall, 2017; Cropanzano, Byrne, Bobocel, & Rupp, 2001).

As overall fairness strengthens the employee–supervisor relationship, employees tend to feel an increased desire to engage in reciprocative behaviors toward the supervisor (Cropanzano et al., 2017; Organ, 1990). Employees generally feel more comfortable providing those behaviors to fair supervisors, given that they are likely to "repay" employees who go above and beyond the call of duty. At work, this reciprocation generally takes the form of in-role and extra-role performance (Colquitt et al., 2013). Beginning with in-role performance, although such behaviors are a formal requirement of the job, scholars have suggested that employees might view *exemplary* in-role performance as an opportunity to reciprocate (Colquitt et al., 2013). As such, employees may devote increased attention to their task performance as they strive to

discharge their obligations. In sum, the congruence between trust wanted and trust received should lead to an increase in overall fairness that improves employee task performance.

Hypothesis 3. The relationship between trust wanted and trust received will have an indirect effect on task performance, through perceptions of overall fairness.

Turning to extra-role performance, a desire to reciprocate often manifests as an increase in the willingness to "go the extra mile," such as lending unsolicited assistance to a supervisor (Lee & Allen, 2002). Given that citizenship behavior is not part of the formal job description, it constitutes a discretionary opportunity to repay the supervisor's contribution to the relationship (Moorman, 1991). Consequently, fair treatment should increase citizenship behavior by conveying to employees that their extra-mile efforts will ultimately be repaid while also creating a desire to reciprocate the positive treatment they have received (Moorman, 1991; Organ, 1990; Organ & Konovsky, 1989). By extension, the interplay between trust wanted and trust received should indirectly impact citizenship behavior through overall fairness.

Hypothesis 4. The relationship between trust wanted and trust received will have an indirect effect on citizenship behavior, through perceptions of overall fairness.

STUDY 1: METHOD

Participants and Procedures

We collected data from employees in administrative, non-academic positions at two large public universities in the southeastern and southwestern United States. Eligible participants were identified through a manual scrape of the universities' Microsoft Outlook contact lists. The invite noted that eligible employees needed to work full-time, interact frequently with their direct supervisor, and invite their supervisor to participate in the study. Employees received a \$5 Amazon.com gift card for each survey they completed and a \$10 bonus for full participation across time periods. Supervisors received a \$10 Amazon.com gift card for completing the survey. We set the online survey to automatically close when we had received 400 responses at

Time 1. Out of the 400 responses at Time 1, 396 employees completed the survey. These participants held 171 different titles within the universities, indicating that we captured a wide range of roles. The 396 participants reported to 360 different supervisors. Although our data had minimal nesting, we examined ICC values for each of our variables to ensure that no substantial variance could be explained by a shared supervisor. Results revealed that no variables exhibited a significant amount of variance attributable to nesting within supervisor.

We collected data in three waves, with four weeks separating the first and second wave and six weeks separating the second and third wave. At Time 1, employees rated trust wanted and trust received (396 responses). At Time 2, employees rated overall fairness and, to facilitate additional analyses, need consideration (342 responses; 86% response rate). At Time 3, 298 supervisors rated task performance and citizenship behavior for 333 employees (83% response rate). Based on available data, our analyses ranged from 342 to 291 employees. Average employee tenure at the organizations was 5.6 years (SD = 5.96), and average tenure with the supervisor was 2.8 years (SD = 3.30). The average age was 38.7 years (SD = 11.46) and 79.4 percent of our sample was female.

Measures

The instructions for measures at each time period were explicitly time-bound, asking participants to consider the last few weeks as they completed each measure.

Trust wanted and trust received. Following best practices for testing needs–supplies fit (e.g., Cable & Edwards, 2004; Edwards & Rothbard, 1999), we utilized an atomistic approach whereby individual needs (i.e., trust wanted) and environmental supplies (i.e., trust received) were assessed with parallel items (Edwards, Cable, Williamson, Lambert, & Shipp, 2006). We utilized the behavioral trust inventory (Gillespie, 2011) to capture trust wanted and trust received at Time 1. In line with previous atomistic approaches to fit, we assessed trust wanted ($\alpha = .88$) by

asking employees how much of each trusting behavior was wanted (1 = to an extremely small extent to 7 = to an extremely large extent). The five-item measure was: "I want my supervisor to rely on my work-related judgments," "I want my supervisor to rely on my task-related skills and abilities," "I want my supervisor to depend on me to handle important issues on his/her behalf," "I want my supervisor to rely on me to represent his/her work accurately to others," and "I want my supervisor to depend on me to back him/her up in difficult situations." We measured trust received (α = .87) in a parallel manner by asking employees how much of each trusting behavior was received. The five items were: "My supervisor relies on my work-related judgments," "My supervisor relies on my task-related skills and abilities," "My supervisor depends on me to handle important issues on his/her behalf," "My supervisor relies on me to represent his/her work accurately to others," and "I want supervisor depends on me to back him/her up in difficult situations." We measured trust received (α = .87) in a parallel manner by asking employees how much of each trusting behavior was received. The five items were: "My supervisor relies on my work-related judgments," "My supervisor relies on my task-related skills and abilities," "My supervisor depends on me to handle important issues on his/her behalf," "My supervisor relies on me to represent his/her work accurately to others," and "My supervisor depends on me to back him/her up in difficult situations."

Overall fairness. We assessed employees' perceptions of overall fairness ($\alpha = .97$) at Time 2 using Colquitt, Long, Rodell, and Halvorsen-Ganepola's (2015) three-item measure. Employee responses were measured using a five-point Likert scale ($1 = to \ a \ very \ small \ extent$ to $5 = to \ a \ very \ large \ extent$). Items were "Does your supervisor act fairly?," "Does your supervisor behave like a fair person would?," and "Does your supervisor do things that are fair?"

Task performance. Supervisors rated employee task performance ($\alpha = .89$) at Time 3 using three items from MacKenzie, Podsakoff, and Fetter (1991). Using a five-point scale (1 = *strongly disagree* to 5 = *strongly agree*), supervisors rated their agreement with the following statements: "My subordinate is one of the best at what he/she does," "My subordinate is very good at his/her daily job activities," and "In general, my subordinate is a good performer."

Citizenship behavior. Supervisors rated employee citizenship behavior ($\alpha = .85$) at Time

Academy of Management Journal

3 using three items from Podsakoff, MacKenzie, Moorman, and Fetter (1990). Using a five-point scale (1 = *strongly disagree* to 5 = *strongly agree*), supervisors rated their agreement with the following statements: "My subordinate helps me when I have heavy workloads," "My subordinate is always ready to lend a helping hand," and "In general, my subordinate willingly helps me with work-related problems."

Need consideration. The fairness literature has tended to operationalize either justice rule adherence (e.g., distributive, procedural, interpersonal, and informational justice; Colquitt, 2001) or overall fairness, rather than both (Colquitt & Rodell, 2015; Cropanzano et al., 2015; for exceptions, see Ambrose & Schminke, 2009; Rodell, Colquitt, & Baer, 2017). Scholars have recommended that investigations which do not make predictions that distinguish between the various facets of justice might take a gestalt approach that utilizes a measure of overall fairness (Colquitt, 2012). Nonetheless, the "active ingredient" underlying overall fairness in our model is employees' perception that the supervisor considered their needs. Accordingly, we developed a generalized measure of need consideration to provide evidence that our results replicate when we substitute need consideration for overall fairness in our analyses. We started by following Hinkin and Tracey's (1999) content validation procedures with a sample of 116 participants from Amazon's Mturk. In accordance with this procedure, we first created three items that reflected the definition of need consideration. Items were: "My supervisor is mindful of my needs," "My supervisor is concerned about my needs," and "My supervisor is considerate of my needs." Participants then rated how well each item matched the definition using a seven-point scale (1 = item does an extremely bad job of measuring need consideration to 7 = item does an extremely good job of measuring need consideration). According to established benchmarks for this technique (Colquitt, Sabey, Rodell, & Hill, 2019), our items exhibited a strong definitional

correspondence (average = 6.06 out of 7.00), thereby providing evidence of content validity.

We next conducted a confirmatory factor analysis (CFA) with a different sample of 229 employees to provide evidence of our measure's nomological network as well as its convergent and discriminant validity (Hinkin, 1998; MacKenzie, Podsakoff, & Podsakoff, 2011). Participants were recruited through Prolific Academic; eligibility was limited to employees who had a direct supervisor. We started by selecting constructs that underlie fairness judgments. Accordingly, we included distributive justice, procedural justice, informational justice, and interpersonal justice (Colquitt, 2001) as well as a measure of equality rule adherence. Although the fairness literature has frequently referenced the importance of the equality rule, empirical research on that rule has largely been experimental. Thus, it was necessary to adapt a four-item manipulation check of equality rule adherence from Goncalo and Kim (2010); a sample item is, "My supervisor gives all members of my work group equal rewards, regardless of their contributions to the group." We also included a measure of individualized consideration (Bass & Avolio, 1995) and three constructs that a meta-analysis of the justice literature (Colquitt et al., 2013) highlighted as oft-evoked proximal outcomes of distributive, procedural, interpersonal, and informational justice—leader-member exchange (LMX; Liden, Wayne, & Stilwell, 1993), perceived organizational support (Eisenberger, Armeli, Rexwinkel, Lynch, & Rhoades, 2001), and organizational commitment (Meyer, Allen, & Smith, 1993). Finally, we included a measure of need fulfillment (La Guardia, Ryan, Couchman, & Deci, 2000; competence, autonomy, and relatedness) to provide evidence that need *consideration* and need *fulfillment* are distinct. The zero-order correlations, descriptive statistics, and reliabilities of all constructs are in Table 1.

Insert Table 1 about here

Academy of Management Journal

We utilized Mplus for the CFA, modeling all variables with item-level indicators. This 13-factor model provided acceptable fit to the data: χ^2 (1574) = 2460.68 (p < .01), CFI = .901, RMSEA = .050, SRMR = .052. To demonstrate the distinctiveness of need consideration, we ran 12 alternative models in which we constrained the relationship between need consideration and the other latent variables to unity (1). We utilized a Wald chi-square test to compare the chi-square values from the alternative models and the hypothesized model. As indicated by significant chi-square values (p < .001), our hypothesized model fit the data better than all 12 alternative models. None of the need consideration items exhibited substantive cross loadings with the other constructs (i.e., all Mplus modification indices were below 10), suggesting that need consideration is distinct at both the scale- and item-levels. These analyses provide evidence of need consideration's position within the literature while indicating its unique nature. Employees assessed need consideration with our three-item measure at Time 2 ($\alpha = .92$; 1 = strongly disagree to 5 = strongly agree).

Molecular measure of trust (in)congruence. Atomistic approaches, like the one we apply in our primary analysis, examine perceptions of resources received and resources wanted as separate entities and combine the two empirically (an indirect approach). In contrast, molecular approaches assess the perceived comparison of resources received and resources wanted (a direct approach). To facilitate a supplemental analysis that provides converging evidence for our predictions, we also included a molecular measure of trust wanted–trust received congruence at Time 1. Given that the correspondence between atomistic and molecular approaches in prior research has often been weaker than might be expected (see Edwards et al., 2006), our dual-pronged approach provides a strong robustness check on our proposals. Our molecular measure captured participant perceptions of being under-trusted, trusted the right

amount, or over-trusted (Edwards et al., 2006). Utilizing the same five items from the behavioral trust inventory (Gillespie, 2011), we asked employees to rate their receipt of each behavior relative to how much they desire (seven-point scale; -3 = much less than I want to 3 = much more than I want). Ratings were used to create two separate variables—over-trust and under-trust—that ranged from 0–3 (for similar approaches, see Umphress, Labianca, Brass, Kass, & Scholten, 2003; Venkataramani & Dalal, 2007). Specifically, for any negative value on the scale, over-trust takes on a value of 0, and under-trust takes on the absolute value of the rating. For example, an employee with a score of -2 on the molecular measure would have an over-trust takes on the value of the rating and under-trust takes on a value of 0. An employee with a score of 3 would have an over-trust score of 3 and an under-trust score of 0.

Analyses

Following best practices for testing congruence predictions (e.g., Edwards, 2002; Edwards & Parry, 1993), we utilized polynomial regression and response surface methodology to test Hypotheses 1 and 2 (for similar, see Edwards & Cable, 2009; Lambert, Tepper, Carr, Holt, & Barelka, 2012; Matta, Scott, Koopman, & Conlon, 2015; Vogel, Rodell, & Lynch, 2016; Wilson, Baumann, Matta, Ilies, & Kossek, 2018). The mediator variable (overall fairness) was regressed on the five polynomial terms (b₁ trust received, b₂ trust wanted, b₃ trust received squared, b₄ trust received × trust wanted, and b₅ trust wanted squared). We estimated the following equation:

$$F = b_0 + b_1 R + b_2 W + b_3 R^2 + b_4 (RW) + b_5 W^2 + e \qquad (1)$$

F represents overall fairness, *R* represents trust received, and *W* represents trust wanted. In line with past work using polynomial regression and response surface methodology (e.g., Carter & Mossholder, 2015; Cole, Carter, & Zhang, 2013; Matta et al., 2015; Wilson et al., 2018; Zhang, Wang, & Shi, 2012), we mean centered our predictors—trust received and trust wanted—prior to

Academy of Management Journal

calculating the three second-order polynomial terms in order to eliminate non-essential multicollinearity and facilitate the interpretation of results (Aiken & West, 1991). Using the parameter estimates from this equation, we then plotted a three-dimensional response surface with trust received (R) on the x-axis, trust wanted (W) on the perpendicular y-axis, and overall fairness (F) on the vertical z-axis. We also conducted tests of key features of the response surface surface corresponding to the predictions in Hypotheses 1 and 2.

For Hypothesis 1, which predicted that perceptions of overall fairness will be higher when trust wanted and trust received are equal, compared to when there is a deficiency or an excess of trust received, we tested the necessary criteria for establishing a congruence effect described in Edwards and Cable (2009; see also Cole et al., 2013; Matta et al., 2015; Wilson, DeRue, Matta, Howe, & Conlon, 2016; Wilson et al., 2018). First, in order to support Hypothesis 1, the curvature along the incongruence line (R = -W) should be negative and significant (resulting in an inverted u-shaped relationship along the incongruence line), such that values for overall fairness decrease when values for trust received (R) and trust wanted (W) deviate from each other in either direction (i.e., into regions of deficient or excess trust). This was empirically examined by testing the direction and statistical significance of the curvature along the incongruence line (calculated as $b_3 - b_4 + b_5$) using procedures for testing linear combinations of regression coefficients (Cohen & Cohen, 1983; Edwards & Parry, 1993).

Second, in order to provide additional support for Hypothesis 1, we tested whether the ridge of the response surface ran along the congruence line, such that values of overall fairness were maximized at each and every level of trust wanted and trust received when values were congruent (i.e., 1-1, 2-2, 3-3, 4-4, 5-5, 6-6, 7-7). To support this contention, the first principal axis of the response surface (i.e., the ridge of the response surface in this case) should have a

slope (p_{11}) of 1 and an intercept (p_{10}) of 0 (Edwards, 2002; Edwards & Parry, 1993). Because this involves evaluating the significance of a non-linear combination of regression coefficients, we generated 10,000 bootstrapped samples to estimate 95% confidence intervals (CIs) for p_{11} and p_{10} (Edwards, 2002; Edwards & Parry, 1993).

To test Hypothesis 2, which predicted that perceptions of overall fairness will be higher when trust wanted and trust received are both high, compared to when trust wanted and trust received are both low, we tested whether the values for overall fairness increased moving along the congruence line (R = W) from congruence at low levels to congruence at high levels. This was examined by testing whether the slope along the congruence line was positive and significant (calculated as $b_1 + b_2$) using procedures for testing linear combinations of regression coefficients (Cohen & Cohen, 1983; Edwards & Parry, 1993).

To test the indirect effect of the interplay of trust received (R) and trust wanted (W) on the downstream outcomes proposed in Hypotheses 3 and 4, we implemented the block variable approach recommended by Edwards and Cable (2009; see also Cole et al., 2013; Lambert et al., 2012; Matta et al., 2015; Wilson et al., 2018). Specifically, to estimate a single path representing the joint effects of the five polynomial terms on the mediator (i.e., overall fairness), we multiplied the five polynomial regression coefficients (from Equation 1 above) with the raw data in order to create a weighted linear composite (i.e., block variable) which represents the relationship between the five polynomial terms and the mediator (i.e., overall fairness). We then regressed the mediator on the block variable to obtain a single parameter to be used as the first stage in the indirect effect model when testing for the indirect effects of the five polynomial terms on the downstream outcomes. The variance explained in the mediator (i.e., overall fairness or need consideration) by the block variable is exactly equal to the variance explained by the five

Page 23 of 57

 polynomial terms (Edwards & Cable, 2009; Matta et al., 2015). We then utilized a Monte Carlo simulation with 20,000 bootstrapped samples to create 95% bias-corrected confidence intervals that assess the significance of each indirect effect between the block variable and the downstream outcome of interest.

STUDY 1: RESULTS

We conducted a CFA to ensure that the constructs assessed in the study were distinguishable from each other. We estimated a five-factor model (i.e., trust wanted, trust received, overall fairness, task performance, and citizenship behavior) using item-level indicators. Because the trust wanted and trust received items captured identical item content, we followed recommendations from Cole, Ciesla, and Strieger (2007) to allow the residuals between corresponding items to covary (for a similar approach, see Tepper et al., 2018). Results revealed the following fit statistics: χ^2 (137) = 426.214 (p < .05), CFI = .915, RMSEA = .085, SRMR = .049. All indicators loaded significantly on their corresponding factor. The average standardized factor loading was .82 and ranged from .70 to .96. We also estimated a model in which the trust wanted and trust received items loaded on a single factor. That model did not provide acceptable fit to the data— χ^2 (141) = 960.299 (p < .05), CFI = .760, RMSEA = .141, SRMR = .084—and added significant misfit relative to our proposed five-factor model: $\Delta \chi^2$ (4) = 534.085 (p < .05). Thus, analyses demonstrated the dimensionality and discriminant validity of our constructs and indicated that trust wanted and trust received are best operationalized as distinct constructs.

The means, standard deviations, and correlations among the study variables are presented in Table 2. Notably, simple mean differences for each employee (trust wanted versus trust received) showed that 24% of participants received a higher level of trusting behavior than they wanted, 57% received less than they wanted, and 19% received the amount they wanted. The polynomial regression analysis used to test Hypotheses 1 and 2 (corresponding to Equation 1) is presented in Table 3; hypothesized parameters are bolded.

Insert Tables 2 and 3 about here

Hypothesis 1 predicted that perceptions of overall fairness will be higher when trust wanted and trust received are equal compared to when there is a deficiency or an excess of trust received. In support of Hypothesis 1, the curvature along the incongruence line (R = -W) was negative and significant (curvature [$b_3 - b_4 + b_5$] = -.11, p < .05), suggesting an inverted u-shape relationship wherein the values of overall fairness decreased when values deviated from equal trust wanted and trust received to either deficiency or excess (see Figure 1).

Insert Figure 1 about here

To provide further support for Hypothesis 1, we also tested whether the ridge (or peak) of the response surface ran along the congruence line. Confirming our proposal, the 95% confidence interval for the slope of first principal axis (p_{11}) included 1 (.333, 3.303) and the 95% confidence interval for the intercept of first principal axis (p_{10}) included 0 (-1.667, 3.862).

To provide additional evidence for our proposals, we tested Hypothesis 1 once again, this time utilizing our measure of need consideration in place of the more gestalt assessment represented by overall fairness. Consistent with our theorizing, our results replicated. The results of the polynomial regression analysis with need consideration are presented in Table 4 and the response surface plot is depicted in Figure 2. The curvature along the incongruence line for need consideration was negative and significant (curvature = -.14, p < .05). Turning to the ridge of the response surface, the 95% confidence interval for the slope of first principal axis (p₁₁) once again

 included 1 (.730, 6.553), and the 95% confidence interval for the intercept of first principal axis (p_{10}) once again included 0 (-5.075, .337).

Insert Table 4 and Figure 2 about here

Hypothesis 2 predicted that perceptions of overall fairness will be higher when trust wanted and trust received are both high compared to when trust wanted and trust received are both low. In support of Hypothesis 2, the slope along the congruence line (R = W) was positive and significant (slope $[b_1 + b_2] = .14$, p < .05), suggesting that the values of overall fairness increased when moving from congruence at low levels of trust wanted and trust received to high levels of trust wanted and trust received. Turning to need consideration, Figure 2 illustrates that the slope along the congruence line for the response surface predicting need consideration was positive and significant (slope = .14, p < .05). Thus, our pattern again held when we tested our model with need consideration in place of overall fairness.

Hypotheses 3 and 4 predicted that the joint effects of trust wanted and trust received will have an indirect effect on task performance (Hypothesis 3) and citizenship behavior (Hypothesis 4) through overall fairness. We regressed the mediator on the block variable (see *Analyses*) to obtain a single standardized parameter to be used as the first-stage path in the indirect effect model (standardized $\beta = .21$, p < .05). The coefficients (see Table 3) between overall fairness and task performance (unstandardized B = .10, standardized $\beta = .13$, p < .05) as well as citizenship behavior (unstandardized B = .14, standardized $\beta = .19$, p < .05) represent the second-stage path in the indirect effect. Results of the bootstrapping analysis supported Hypotheses 3 and 4, as the standardized indirect effect of trust wanted and trust received on task performance via overall fairness was .03, and the 95% bias-corrected confidence interval excluded 0 (.005, .064). The standardized indirect effect of trust wanted and trust received on citizenship behavior via overall fairness was .04, and the 95% bias-corrected confidence interval excluded 0 (.015, .080).

Next, we tested these indirect effects with need consideration substituted for overall fairness. We regressed need consideration on the block variable to obtain the first stage path coefficient of the indirect effect (standardized $\beta = .28$, p < .05). We then used the path coefficients from need consideration to task performance (unstandardized B = .11, standardized $\beta = .15$, p < .05) as well as citizenship behavior (unstandardized B = .20, standardized $\beta = .27$, p < .05) as the second-stage paths. The standardized indirect effect of trust wanted and trust received on task performance via need consideration was .04, and the 95% bias-corrected confidence interval excluded 0 (.010, .084). Likewise, the standardized indirect effect of trust wanted and trust received on citizenship behavior via need consideration was .07, and the 95% bias-corrected confidence interval excluded 0 (.038, .125). In sum, we found support for our hypotheses using both our predicted mechanism of overall fairness and a more direct operationalization of the active ingredient underlying fairness in our model.

Supplemental Analyses

As a general robustness check, we examined whether our results may have been influenced by outliers, using the criteria outlined by Aguinis, Gottfredson, and Joo (2013). Cook's D and DFBETAS did not flag any outliers in our sample. Examining DFFITS values suggested the presence of two outliers. We re-ran our analyses without these cases. Our results did not change when removing these outliers, so we retained them in our final models.

In our primary analyses, we followed suggested best practices and tested Hypothesis 1 using an atomistic measure of trust congruence and polynomial regression. To allow for a second examination of the relationship, however, we also tested our proposals with our molecular measures by regressing overall fairness on the two variables capturing over-trust and under-trust.

Academy of Management Journal

In line with our predictions, over-trust negatively predicted overall fairness (B = -.69, p < .05) and under-trust also negatively predicted overall fairness (B = -.32, p < .05). We repeated this analysis with need consideration as the outcome variable. Over-trust negatively predicted need consideration (B = -.50, p < .05) and under-trust negatively predicted need consideration (B = -.52, p < .05). Thus, our molecular approach replicated the results from our atomistic approach for both overall fairness and need consideration.

We tested Hypotheses 1 and 2 by examining key features of the response surface. In line with recent work that has employed this approach (e.g., Matta et al., 2015; Wilson et al., 2018), we mean centered trust received and trust wanted to facilitate interpretation of the first-order coefficients (Aiken & West, 1991). As a robustness check, we reran our analyses centering both trust received and trust wanted at the midpoint of their means (e.g., Lambert et al., 2012). With this approach, the line of congruence (R = W) consisted of exact matches on the absolute value of trust received and trust wanted. The coefficients of our polynomial terms predicting overall fairness and need consideration remained substantively unchanged.

To further probe our relationships, we examined the indirect effects relevant to the specific features of the response surface. The curvature of the incongruence line exhibited significant indirect effects on task performance (-.01; CI = -.032, -.001) and citizenship behavior (-.02; CI = -.039, -.003) via overall fairness. The slope of the congruence line exhibited significant indirect effects on task performance (.01; CI = .002, .037) and citizenship behavior (.02; CI = .005, .045) via overall fairness. We repeated this procedure with need consideration. We found that the curvature of the incongruence line exhibited significant indirect effects on task performance (-.02; CI = .042, -.002) and citizenship behavior (-.03; CI = .060, -.006), and the

slope of the congruence line exhibited significant indirect effects on task performance (.02; CI = .003, .040) and citizenship behavior (.03; CI = .009, .058).

Finally, core to our theorizing is the notion that overall fairness perceptions stemming from trust congruence are guided by adherence to the need rule. As such, throughout our hypothesis tests, we have noted that the pattern of our results consistently holds when overall fairness is replaced with need consideration. Although our approach is consistent with the fairness literature, which typically operationalizes either justice rule adherence (e.g., distributive, procedural, interpersonal, and informational justice) or overall fairness, as a final robustness check we conducted a supplemental analysis that positioned need consideration as a "micro mediator" of the effects of trust wanted and trust received (i.e., trust wanted/received \rightarrow need consideration \rightarrow overall fairness \rightarrow task performance/citizenship behavior). Our pattern of effects on task performance and citizenship was identical to those in our primary analyses, and all of our hypotheses were supported at the same level of significance.

STUDY 2: INTRODUCTION

Study 1 had several strengths, including time separation at each stage of the model, multiple sources, replication of our results with both overall fairness and need consideration, and convergent effects with atomistic and molecular approaches. Notwithstanding these strengths, field methodology cannot definitively rule out alternative explanations nor establish internal validity. Our field study also did not include other rules that underlie perceptions of overall fairness, such as procedural, distributive, interpersonal, and informational justice, or equality rule adherence. Although that approach is typical in field studies examining overall fairness, it is a potential limitation. Accordingly, we conducted a scenario experiment to provide further evidence for the effects of trust (in)congruence on overall fairness. Mirroring Study 1, we first tested our proposals with overall fairness and then replicated our analyses with need

consideration. We also tested whether our hypothesized congruence effects exhibited with other potential mechanisms that are typically invoked in the justice and P-E fit literatures.

STUDY 2: METHOD

Participants and Procedure

We collected data from 225 participants from Prolific Academic. Our inclusion criteria specified that participants needed to currently be employed, 18 years or older, and located in the United States. All participants were employed full-time (95.6%) or part-time (4.4%); they reported working an average of 40.9 hours per week (SD = 9.24). The sample was 46.7 percent female and the average age was 38 years (SD = 11.16). We employed a 2 x 2 design in which participants were randomly assigned to trust wanted (high or low) and trust received (high or low) conditions.

Prior to the manipulation, participants were presented with a scenario designed to place

participants "in the shoes" of an employee in a typical organization. The full scenario was:

You are an employee at Pinnacle Financial—a professional services firm that offers various consulting and financial services to its clients. You've been working with the firm for about two years and have generally enjoyed the work that you do. Your work is focused on the consulting side of the business. Although you spend a lot of time working directly with clients, you can do that work from your office, so you rarely have to travel. You work at company headquarters on the 18th floor of a skyscraper in the middle of a busy city. Your floor has an open office where people work in a shared space. You don't mind this arrangement because you tend to get along well with your coworkers. During your two years at the firm, you've had the same supervisor—Riley Jensen. Because you work in an open office, your supervisor's desk is located close to your own desk. As a result, your supervisor has frequent opportunities to interact with you.

Once a year, the human resources department asks you to complete a 360-degree feedback survey. This survey asks you to evaluate your coworkers and your supervisor. A few minutes ago, you received an email from HR asking you to complete the survey by the end of the day. You start by rating all of your coworkers. After rating your coworkers, the survey asks you to evaluate your supervisor. As you reflect on your work-related interactions with your supervisor, you focus on two things. First, you think about the behaviors you want from your supervisor. Second, you think about the behaviors you

actually receive from your supervisor.

Participants were then asked to reflect on the behaviors that they wanted and received from their supervisor, which we manipulated to create four conditions (see Table 5). These manipulations directly reflected the measure of trust we utilized in Study 1 (Gillespie, 2011). Participants then completed the 360-evaluation of their supervisor in the scenario.

Insert Table 5 about here

Measures

To test our hypotheses, participants utilized the same measures from Study 1 to rate the supervisor's overall fairness ($\alpha = .97$) and need consideration ($\alpha = .98$), as well as trust wanted ($\alpha = .99$) and trust received ($\alpha = .99$) as a formal manipulation check. All measures were rated on a five-point scale. Overall fairness and trust levels were rated from 1 = to an extremely small extent to 5 = to an extremely large extent, and need consideration was rated from 1 = strongly disagree to 5 = strongly agree.

To ensure that we created a scenario of sufficient realism, we included a three-item scenario realism check created for this purpose by Chen, Sharma, Edinger, Shapiro, and Farh (2011). Items were: "It is realistic that I might experience a supervisor like this," "It is realistic that I might experience a situation like this," and "At some point during my career, I will probably encounter a situation like the one described above" ($\alpha = .92$). The mean was high for all three items (3.89 to 4.02 out of 5) and a ANOVA indicated that there was not a significant difference in scenario realism across the four conditions: F(3) = 2.00, *ns*. Our means compare very favorably to prior uses of this measure (Chen et al., 2011; Farh, Lanaj, & Ilies, 2017).

Alternative mechanisms. To provide additional evidence for our proposals, we included several other global attitudes that might act as alternative mechanisms. We first selected

variables that Kristof-Brown, Zimmerman, and Johnson's (2005) meta-analysis of the fit literature identified as oft-evoked outcomes of fit: job satisfaction, supervisor satisfaction, organizational commitment, organizational identification, LMX, and stress. We also included the dominant approach to justice rule adherence in the literature, consisting of distributive, procedural, interpersonal, and informational justice (Colquitt, 2001). We modeled justice rule adherence as a higher-order construct (for similar, see Sherf, Venkataramani, & Gajendran, 2019; Zhang, LePine, Buckman, & Wei, 2014). Finally, we included a measure of need fulfillment. Taken together, this set of variables includes supervisor-, organization-, and jobreferenced constructs, thereby capturing a broad range of global attitudes identified in prior person-supervisor fit, person-organization fit, person-job fit, and justice research. Measures were: job satisfaction (Edwards & Rothbard, 1999; $\alpha = .93$); supervisor satisfaction (adapted from Edwards & Rothbard, 1999; $\alpha = .96$); affective commitment to the organization (Mever et al., 1993; $\alpha = .95$); organizational identification (Mael & Ashforth, 1992; $\alpha = .92$); LMX (Liden et al., 1993; $\alpha = .93$); stress (Motowidlo, Packard, & Manning, 1986; $\alpha = .92$); justice rule adherence (Colquitt, 2001; $\alpha = .97$); and need fulfillment (La Guardia et al., 2000; $\alpha = .91$).

STUDY 2: RESULTS

Manipulation Checks

Analysis of variance (ANOVA) demonstrated that our manipulations exhibited strong effects. Participants in the high trust wanted condition indicated wanting significantly more trust than those in the low trust wanted condition (F = 2598.87, p < .001; M = 4.62 vs. 1.20); participants in the high trust received condition rated their received trust as significantly higher than those in the low trust received condition (F = 2143.65, p < .001; M = 4.50 vs. 1.29).

Hypothesis Testing

We tested Hypotheses 1 and 2 with post hoc pairwise comparisons using the Sidak

adjustment. The means of each condition are presented in Table 6 and depicted in Figure 3.

Insert Table 6 and Figure 3 about here

As shown in Table 6 and Figure 3, participants in congruent conditions—both at highhigh and low-low levels—rated their supervisor as higher in overall fairness and need consideration, in comparison to conditions of deficiency and excess. Thus, Hypothesis 1 was supported. In support of Hypothesis 2, participants in the high trust wanted-high trust received condition, in comparison to the low trust wanted-low trust received condition, rated their supervisor as significantly higher in overall fairness and need consideration.

Robustness checks and discussion. We next conducted post hoc comparisons with the Sidak adjustment to explore whether pairwise differences reflected the congruence effect we found for overall fairness and need consideration. To offer evidence that a given construct is a viable alternative mechanism for our congruence effect (Hypothesis 1), these post hoc comparisons would need to demonstrate that the means in *both* the high–high and low–low conditions were higher than in the high–low (deficiency) and low–high (excess) condition. In order to provide support for Hypothesis 2, this first condition would need to be satisfied *and* the means in high–high condition would need to be higher than in the low–low condition. The first condition was not satisfied for any of the alternative mechanisms—the low–low condition was not significantly different than conditions of deficiency or excess (complete results are available from the first author upon request). In other words, only overall fairness and need consideration exhibited a pattern of effects consistent with our hypotheses and our results from the field study. The alternative mechanisms only exhibited differences between the high–high condition and the other conditions. Specifically, the high–high condition had significantly higher means than all

Page 33 of 57

Academy of Management Journal

three other conditions for job satisfaction, supervisor satisfaction, affective commitment to the organization, organizational identification, LMX, justice rule adherence (distributive, procedural, interpersonal, and information justice), and need fulfillment. There were no significant differences across conditions for stress. Additional analyses showed that when justice rule adherence was separated into its four facets, this pattern replicated for distributive justice, procedural justice, and informational justice. For interpersonal justice, high–high was significantly higher than the deficiency condition but not the low–low or excess conditions.

In summary, Study 2 replicated the findings from Study 1 while helping to rule out alternative mechanisms and providing evidence of the internal validity of our model. Our results further demonstrated that need consideration lies at the core of overall fairness in our investigation, given that we found an identical pattern of results when either overall fairness or need consideration was the dependent variable. This notion is further supported by our analyses showing that other constructs which underlie overall fairness perceptions (e.g., distributive, procedural, interpersonal, and informational justice; equality rule adherence) did not exhibit the same congruence effect. These results also provide evidence that the effects of trust (in)congruence on downstream employee attitudes and behaviors likely cannot be explained by the global attitudes that are typically invoked in the P-E fit literature. Accordingly, our introduction of overall fairness as a conveyance of fit dynamics represents a unique contribution to the P-E fit literature.

GENERAL DISCUSSION

Theoretical Implications

Being trusted can be a positive experience that contributes to satisfaction, commitment, and performance (Brower et al., 2000). It is intuitive, therefore, that theoretical and practical treatments have emphasized the positives of being trusted for employees and their organizations (Deutsch Salamon & Robinson, 2008; Lau et al., 2014; Mishra & Mishra, 2012). Yet, this prescription may rely on an untenable assumption—that all employees want a high level of trusting behaviors from their supervisors. Drawing on seminal theorizing from the fairness literature, we argued that for employees who want a lower level of trusting behaviors, a high level of trusting behaviors would be perceived as a failure to consider their needs, contributing to the sense that the supervisor who "over trusted" them behaved unfairly. Our results across two studies supported our proposal. We found that these lowered perceptions of fairness had detrimental downstream effects on employees' in-role and extra-role performance. Prior theorizing on trust dynamics would suggest that over trust*ing* is only a legitimate concern for the literature's assumptions regarding the benefits of trust to the trustee, the notion of being over trust*ed* would be difficult to infer from the literature.

Our second contribution to the trust literature is to challenge the current consensus that receiving a lower level of trusting behaviors is undesirable. Our results suggest that a lower level of trusting behaviors is not inherently perceived negatively by employees. Rather, lower trust received was only detrimental when it did not match trust wanted. As expected, congruence between trust wanted and trust received had the most beneficial impact on perceptions of the supervisor's overall fairness, even when trust wanted and received were both lower. This finding provides additional evidence that, when it comes to being trusted, a consideration of employees' needs rather than a sole focus on absolute levels of trusting behaviors is a critical concern. Indeed, when trust wanted and received were both lower, employees had more positive perceptions of the supervisor's fairness than when trust received was high but trust wanted was lower. Although conditions of congruence were uniformly more beneficial than conditions of

Academy of Management Journal

incongruence, we expected that fit at high-high levels, as compared to low-low levels, would be viewed as more fair because of the greater concerted effort associated with considering the trust needs. As predicted, our results demonstrated that high-high fit was perceived as more fair than low-low fit. Taken together, these findings highlight that a complete understanding of employees' reactions to being trusted likely requires the use of a congruence lens.

These contributions were also facilitated by our departure from the trust literature's focus on trusting intentions. Given that prior trust research has been primarily interested in the trustors' side of the equation (trusting), it has been natural to focus on intentions, which can be accurately rated by the trustors themselves. When research is interested in the trustee's side of the equation (being trusted), our results suggest some inquiries may benefit from a focus on how those intentions manifest to employees—as behaviors. Our proposals were based on the notion that some employees would be unwilling to bear the responsibilities inherent in trusting behaviors. We suggest it is unlikely that these insights would have been uncovered if we had relied on the traditional operationalization of trust as a willingness to be vulnerable based on positive expectations of the trustee. Accordingly, our research contributes to the trust literature by indicating that scholars should take care to match the operationalization of trust—intention or behavior—to the research question. This is particularly critical for research on being trusted, given that measuring supervisors' actual behavior, rather than their intentions, may be a more precise way to capture the phenomenon.

Our work also contributes to the fairness literature. Despite the centrality of employee needs in early theorizing on fairness (e.g., Deutsch, 1975; Leventhal, 1976a, 1976b, 1980; Leventhal et al., 1980), subsequent research has largely relegated the need rule to the background. Fairness scholars have been increasingly advocating for a return to these early

proposals (Colella, 2001; Conlon et al., 2004; Grandey, 2001; Rupp et al., 2017; Törnblom & Kazemi, 2015). Following these calls, we drew on this early work to suggest that need rule adherence would play a central role in fairness perceptions. Our proposals would be difficult to extrapolate from the literature, given that excess trust does not violate the distribution rules that are commonly considered (e.g., equity and, to a lesser extent, equality). The fact that employees considered excess trusting behaviors to be unfair, compared to situations of fit, indicates that allocations which fail to consider employee needs can have a detrimental impact on employees, even when those allocations are ostensibly beneficial. Indeed, employees' task performance and citizenship behavior ultimately diminished in conditions of misfit. It seems supervisors interested in maximizing performance must not only ensure they are providing employees with *enough* trusting behaviors, but also that they are not providing *too many*. Our findings also suggest that future fairness research, especially research centered on socioemotional resources, may benefit from a more concerted focus on the role of needs.

We also contribute to the P-E fit literature in several ways. First, research in the P-E fit tradition (as well as work on growth needs and challenge stressors; Grant & Parker, 2009; LePine, Podsakoff, & LePine, 2005) has tended to focus on job-related outcomes such as motivation, satisfaction, and general affect, rather than on the relational dynamics between employee and supervisor (Kristof-Brown et al., 2005). We suggest that our predictions would be difficult to extrapolate from the extant literature, which has focused on the job-related outcomes associated with the receipt of excess or unwanted resources. In contrast, our research focused on the relational implications of the congruence between what is wanted and received from the supervisor. Indeed, in our experiment, we ruled out many of the "usual suspects" from the P-E fit literature as alternative explanations for our findings. Second, in addition to moving beyond job-

related outcomes, we shift the focus from matching employee and supervisor characteristics (the primary perspective applied in the person–supervisor fit literature; see van Vianen, 2018) toward a demonstration that deficient and excess socioemotional resources from supervisors will be perceived as unfair. Third, and perhaps most importantly, we borrowed the notion of need consideration from the fairness literature to extend work on needs in the fit literature. We showed that the mere *consideration* of needs (regardless of the *fulfillment* of basic needs, which is the focus in the fit literature) is enough to "move the needle" on employees' fairness perceptions. We believe the concepts of need consideration and fairness forwarded in our work provide mechanisms that could advance P-E fit phenomena outside of the trust domain, particularly when the phenomena are socioemotional.

We also extend the research on measurement approaches to P-E fit. Edwards et al. (2006) noted that the atomistic approach—a comparison of separate measures of person and environment—and molecular approach—a direct assessment of discrepancies between person and environment—are not necessarily interchangeable, finding imperfect correspondence between the two approaches. Although they urged future research to continue exploring the correspondence between these two approaches, the literature has largely failed to do so. Our exploration of both approaches in a field study paints a positive view of the extent to which they may be interchangeable. With respect to both overall fairness and need consideration, our results provided the same conclusions regardless of whether we applied an atomistic or a molecular approach. Given that very few studies have simultaneously utilized multiple measurement approaches to P-E fit, our results are an important voice in this developing conversation.

Practical Implications

Our work has several practical implications. The prevailing wisdom is that trusting in subordinates leads to beneficial outcomes for the subordinates, the supervisor, and the

organization (for a review see Lyu & Ferrin, 2018). Understanding the situations in which trusting behaviors can be detrimental creates an opportunity for these drawbacks to be addressed. Trusting employees is risky and effortful, requiring supervisors to be vulnerable to potential exploitation (Mayer et al., 1995). It is also difficult for supervisors to develop a deep, trusting relationship with all of their employees, especially when their span of control is large. Differential supervisor–employee relationships regularly develop in work units (Liden & Graen, 1980), in part due to the limited time and energy of the supervisor (Graen & Uhl-Bien, 1995). There simply may not be enough trusting behaviors to go around. Our results suggest that supervisors should allocate this behavior where it is most wanted. Trusting employees who do not want it may be worse than simply wasted effort—it may damage their performance.

Our attention now turns to how supervisors might utilize this information. Baer et al. (2015) noted that employees likely feel pressure to convey a high willingness to be trusted, given that to do otherwise might indicate that the employee is unmotivated. As such, it may be unproductive to ask employees how much they want to be trusted. Indeed, it is likely that a supervisor's transparent poll of employees would indicate a relatively unanimous desire for a high level of trusting behaviors. It is also unlikely that supervisors want to encourage employees' preferences for lower levels of trust, given that trusting behaviors facilitate effective and efficient workplaces (Mayer et al., 1995; Rousseau et al., 1998). Given these issues, we focus on the notion that supervisors may be able to "change the equation" by increasing the amount of trusting behaviors that employees want.

In some cases, supervisors may be providing employees with trusting behaviors but not providing the necessary support structure to tackle the new challenges associated with those behaviors. These supervisors' employees are likely aware of this discrepancy, which could

Page 39 of 57

explain a lower desire for trust. To the extent that supervisors can assure employees that increased trusting behaviors will be accompanied by a commensurate increase in support and understanding, employees may desire a higher level of trust. Relatedly, trust wanted might be increased if supervisors raised employees' awareness of the benefits that accompany being trusted. In light of the strains associated with being trusted, the benefits might go unnoticed. If supervisors more explicitly acknowledged the upsides of being trusted, such as increased opportunities for growth and advancement, employees might be more inclined to desire a higher level of trusting behaviors. Given that fit at high levels of trust wanted and received is the most advantageous condition, organizations would be wise to attend to these issues.

Suggestions for Future Research and Limitations

In Study 1, we utilized a robust research design that included three waves of data collection and two sources. As a result, we had time separation, source separation, or both at each stage of our model. Additionally, our use of polynomial regression and response surface methodology provided a rigorous and comprehensive test (Edwards, 1994, 2001; Lambert, Edwards, & Cable, 2003). Notwithstanding these strengths, our study has several limitations that could be addressed in future research. First, our field study assessed trust wanted and trust received from the employee. Although this approach is consistent with prior fit research (e.g., Lambert et al., 2012; Tepper et al., 2018), it is possible that the supervisor's trusting intentions are not aligned with the employee's perceptions of the supervisor's trusting behaviors. Future research might explore the extent to which employee perceptions of trusting behavior are aligned with supervisor-rated trusting intentions.

A second limitation is that our field study did not control for supervisors' justice rule adherence (i.e., distributive, procedural, interpersonal, and informational justice). Although our experimental study provides evidence that attenuates this concern, there are unanswered questions. Given the important role justice rule adherence plays in overall fairness perceptions, it may interact with the need rule to predict overall fairness. For example, if supervisors provide high informational justice by thoroughly explaining their reliance on an employee and high procedural justice by allowing the employee a voice in the situation, will employees who want low trust still perceive the trusting behavior as unfair? Although our theorizing suggests they will, it is possible that the concern signaled by providing information and an opportunity for voice might compensate for not considering the specific trust need.

Because we were interested in employee responses to average trust wanted relative to average trust received, we built and tested theory that is largely agnostic to the role of time. Our hypothesis tests in both temporal conditions (i.e., the field and the lab) supported this notion. Future research might consider the possibility of trust recalibration over time. Employees might "update" their desired level of trust in response to changes in their non-work life, changes in their supervisor, or changes in their skillset and self-efficacy. A supervisor's (un)timely responsiveness to these fluctuations may impact employee perceptions of fair treatment. Alternatively, scholars might explore whether there is a "negotiation process" as trust levels become crystallized between employee and supervisor. Future work could examine how this process unfolds over time to arrive at general levels of trust wanted and received.

Whereas we focused on the outcomes of trust (in)congruence, a logical next step is for scholars to investigate the reasons that employees might desire a lower level of trust. Prior conceptual work suggests that these reasons might revolve around the obligations that can accompany being trusted (Skinner et al., 2014). Future research might explore the extent to which trusting behaviors engender unwelcome obligations and how those obligations ultimately affect employee attitudes and behaviors. Desired levels of trusting behaviors might also stem

from employees' idiosyncratic needs for achievement (McClelland, 1961). It is probable that employees with a high need for achievement would be more accepting of trusting behaviors, as receiving the supervisor's trust is likely to facilitate career achievement. Another factor affecting employees' trust wanted may be their need for impact—a dimension of empowerment reflecting the ability to influence work outcomes (Spreitzer, 1995). Given that trusting behaviors frequently manifest as supervisors involving employees in important decisions and tasks, employees with a need for impact may welcome a higher level of trust.

The literature would also benefit from research on additional outcomes of (in)congruence in trust wanted and trust received. Whereas we found that excess trust received had a detrimental impact on relational outcomes, it is possible it will have a beneficial impact on other outcomes. For example, excess trust received may inspire employees to rise to the challenge by "stepping up their game," resulting in higher levels of engagement. Excess might also convey to employees that the supervisor believes they can handle additional trusting behaviors, thereby enhancing self-esteem (Leary & Baumeister, 2000). Likewise, although scholars have proposed that an excess in autonomy (a potential outcropping of trust) may be detrimental to motivation (Langfred & Moye, 2004), this excess autonomy might have spillover effects that ease burdens in other domains. Future research is needed to test these proposals.

REFERENCES

Aguinis, H., Gottfredson, R. K., & Joo, H. 2013. Best-practice recommendations for defining, identifying, and handling outliers. *Organizational Research Methods*, 16: 270–301.

Aiken, L. S., & West, S. G. 1991. Multiple regression: Testing and interpreting interactions. Newbury Park, CA: Sage.

Ambrose, M. L., & Schminke, M. 2009. The role of overall justice judgments in organizational justice research: A test of mediation. Journal of Applied Psychology, 94: 491–500.

Ambrose, M. L., Wo, D. X. H., & Griffith, M. D. 2015. Overall justice: Past, present, and future. In R. S. Cropanzano & M. L. Ambrose (Eds.), *The Oxford handbook of justice in the* workplace: 109-135. New York: Oxford University Press.

Baer, M. D., Dhensa-Kahlon, R. K., Colquitt, J. A., Rodell, J. B., Outlaw, R., & Long, D. M.

2015. Uneasy lies the head that bears the trust: The effects of feeling trusted on emotional exhaustion. *Academy of Management Journal*, 58: 1637–1657.

- Bass, B., & Avolio, B. 1995. *MLQ Multifactor Leadership Questionnaire for Research*. Redwood City, CA: Mind Garden.
- Blau, P. M. 1964. *Exchange and power in social life*. New York: Wiley.
- Brockner, J., & Wiesenfeld, B. M. 1996. An integrative framework for explaining reactions to decisions: interactive effects of outcomes and procedures. *Psychological Bulletin*, 120: 189-208.
- Brower, H. H., Lester, S. W., Korsgaard, M. A., & Dineen, B. R. 2009. A closer look at trust between managers and subordinates: Understanding the effects of both trusting and being trusted on subordinate outcomes. *Journal of Management*, 35: 327–347.
- Brower, H. H., Schoorman, F. D., Tan, H. H. 2000. A model of relational leadership: The integration of trust and leader-member exchange. *Leadership Quarterly*, 11: 227–250.
- Cable, D. M., & Edwards, J. R. 2004. Complementary and supplementary fit: A theoretical and empirical integration. *Journal of Applied Psychology*, 89: 822–834.
- Carter, M. Z., & Mossholder, K. W. 2015. Are we on the same page? The performance effects of congruence between supervisor and group trust. *Journal of Applied Psychology*, 100: 1349– 1363.
- Chen, G., Sharma, P. N., Edinger, S. K., Shapiro, D. L., & Farh, J. L. 2011. Motivating and demotivating forces in teams: Cross-level influences of empowering leadership and relationship conflict. *Journal of Applied Psychology*, 96: 541-557.
- Cioffi, D., & Garner, R. 1996. On doing the decision: Effects of active versus passive choice on commitment and self-perception. *Personality and Social Psychology Bulletin*, 22: 133–147.
- Cohen, J., & Cohen, P. 1983. *Applied multiple regression/correlation analysis for the behavioral sciences* (2nd ed.). Hillsdale, NJ: Erlbaum.
- Cole, M. S., Carter, M. Z., & Zhang, Z. 2013. Leader-team congruence in power distance values and team effectiveness: The mediating role of procedural justice climate. *Journal of Applied Psychology*, 98: 962–973.
- Cole, D. A., Ciesla, J. A., & Steiger, J. H. 2007. The insidious effects of failing to include design-drive correlated residuals in latent-variable covariance structure analysis. *Psychological Methods*, 12: 381–398.
- Colella, A. 2001. Coworker distributive fairness judgments of the workplace accommodation of employees with disabilities. *Academy of Management Review*, 26: 100-116.
- Colquitt, J. A. 2001. On the dimensionality of organizational justice: A construct validation of a measure. *Journal of Applied Psychology*, 86: 386–400.
- Colquitt, J. A. 2012. Organizational justice. In S. W. J. Kozlowski (Ed.), *The Oxford handbook* of industrial/organizational psychology. New York: Oxford University Press.
- Colquitt, J. A., Long, D. M., Rodell, J. B., & Halvorsen-Ganepola, M. D. K. 2015. Adding the "in" to justice: A qualitative and quantitative investigation of the differential effects of justice rule adherence and violation. *Journal of Applied Psychology*, 100: 278–297.
- Colquitt, J. A., & Rodell, J. B. 2015. Measuring justice and fairness. In R. S. Cropanzano & M. L. Ambrose (Eds.), *Oxford handbook of justice in the workplace*: 187–202. New York: Oxford University Press.
- Colquitt, J. A., Sabey, T. B., Rodell, J. B., & Hill, E. T. 2019. Content validation guidelines: Evaluation criteria for definitional correspondence and definitional distinctiveness. *Journal of Applied Psychology*, 104: 1243-1265.

Co	and affect-based perspectives. <i>Journal of Applied Psychology</i> , 98: 199–236. lquitt, J. A., & Zipay, K. P. 2015. Justice, fairness, and employee reactions. <i>Annual R</i>
Co	Organizational Psychology and Organizational Behavior, 2: 75–99. nlon, D. E., Porter, C. O., & Parks, J. M. 2004. The fairness of decision rules. Journal Management, 20: 220, 240
	Management, 30: 329–349. opanzano, R., Anthony, E. L., Daniels, S. R., & Hall, A. V. 2017. Social exchange theoritical review with theoretical remedies. <i>Academy of Management Annals</i> , 11: 479 opanzano, R., Byrne, Z. S., Bobocel, D. R., & Rupp, D. E. 2001. Moral virtues, fairness heuristics, social entities, and other denizens of organizational justice. <i>Journal of Vocational Behavior</i> , 58: 164–209.
Cro	opanzano, R., Fortin, M., & Kirk, J. F. 2015. How do we know when we are treated fail
	Justice rules and fairness judgments. In M. R. Buckley, A. R. Wheeler, & J. R. B. Halbesleben (Eds.), <i>Research in personnel and human resources management</i> , vol 279–350. Cambridge, UK: Emerald Publishing.
De	utsch, M. 1975. Equity, equality, and need: What determines which value will be used basis of distributive justice? <i>Journal of Social Issues</i> , 31: 137–149.
	utsch Salamon, S. D., & Robinson, S. L. 2008. Trust that binds: The impact of collecti trust on organizational performance. <i>Journal of Applied Psychology</i> , 93: 593–601.
Ed	wards, J. R. 1994. The study of congruence in organizational behavior research: Critiq proposed alternative. <i>Organizational Behavior and Human Decision Processes</i> , 58- 100.
Ed	wards, J. R. 2001. Ten difference score myths. <i>Organizational Research Methods</i> , 4: 287.
	wards, J. R. 2002. Alternatives to difference scores: Polynomial regression analysis an response surface methodology. In F. Drasgow & N. W. Schmitt (Eds.), <i>Advances in</i> <i>measurement and data analysis</i> : 350–400. San Francisco, CA: Jossey-Bass.
	wards, J. R., & Cable, D. A. 2009. The value of value congruence. <i>Journal of Applied Psychology</i> , 94: 654–677.
Ed	wards, J. R., Cable, D. M., Williamson, I. O., Lambert, L. S., & Shipp, A. J. 2006. The phenomenology of fit: Linking the person and environment to the subjective experies person–environment fit. <i>Journal of Applied Psychology</i> , 91: 802–827.
Eď	wards, J. R., & Parry, M. E. 1993. On the use of polynomial regression equations as an alternative to difference scores in organizational research. <i>Academy of Management</i> <i>Journal</i> , 36: 1577–1613.
Ed	wards, J. R., & Rothbard, N. P. 1999. Work and family stress and well-being: An exam of person-environment fit in the work and family domains. <i>Organizational Behavior</i> <i>Human Decision Processes</i> , 77: 85–129.
Eis	Senberger, R., Armeli, S., Rexwinkel, B., Lynch, P. D., & Rhoades, L. 2001. Reciproca perceived organizational support. <i>Journal of Applied Psychology</i> , 86: 42–51.
Fai	rh, C. I., Lanaj, K., & Ilies, R. 2017. Resource-based contingencies of when team-mem exchange helps member performance in teams. <i>Academy of Management Journal</i> , 0 1117-1137.
Faz	 zio, R. H. 1987. Self-perception theory: A current perspective. In M. P. Zanna, J. M. O C. P. Herman (Eds.), <i>Social influence: The Ontario symposium</i>, vol. 5: 129–150. H

NJ, US: Lawrence Erlbaum Associates, Inc.

- Folger, R. G., & Cropanzano, R. 1998. *Organizational justice and human resource management.* Thousand Oaks, CA: Sage.
- Folger, R., & Cropanzano, R. 2001. Fairness theory: Justice as accountability. In J. Greenberg & R. Cropanzano (Eds.), *Advances in organizational justice*: 1–55. Stanford, CA: Stanford University Press.
- Gillespie, N. 2011. Measuring trust in organizational contexts: An overview of survey-based measures. In F. Lyon, G. Mollering, & M. Saunders (Eds.), *Handbook of research methods on trust*: 175–188. Cheltenham: Edward Elgar.
- Goncalo, J. A., & Kim, S. H. 2010. Distributive justice beliefs and group idea generation: Does a belief in equity facilitate productivity? *Journal of Experimental Social Psychology*, 46: 836-840.
- Graen, G. B., & Uhl-Bien, M. 1995. Relationship-based approach to leadership: Development of leader-member exchange (LMX) theory of leadership over 25 years—Applying a multi-level multi-domain perspective. *Leadership Quarterly*, 6: 219–247.
- Grandey, A. A. 2001. Family friendly policies: Organizational justice perceptions of need-based allocations. In R. Cropanzano (Ed.), *Justice in the workplace: From theory to practice:* 145–173. Hillsdale, NJ: Erlbaum.
- Grant, A. M., & Parker, S. K. 2009. Redesigning work design theories: The rise of relational and proactive perspectives. *The Academy of Management Annals*, 3: 317-375.
- Hinkin, T. R. 1998. A brief tutorial on the development of measures for use in survey questionnaires. *Organizational Research Methods*, 1:104-121.
- Hinkin, T. R., & Tracey, J. B. 1999. An analysis of variance approach to content validation. *Organizational Research Methods*, 2: 175–186.
- Kahn, W. A. 1990. Psychological conditions of personal engagement and disengagement at work. *Academy of Management Journal*, 33: 692-724.
- Kristof-Brown, A. L., Zimmerman, R. D., & Johnson, E. C. 2005. Consequences of individuals' fit at work: A meta-analysis of person-job, person-organization, and person-supervisor fit. *Personnel Psychology*, 58: 281–342.
- La Guardia, J. G., Ryan, R. M., Couchman, C. E., & Deci, E. L. 2000. Within-person variation in security of attachment: A self-determination theory perspective on attachment, need fulfillment, and well-being. *Journal of Personality and Social Psychology*, 79: 367–384.
- Lambert, L. S., Edwards, J. R., & Cable, D. M. 2003. Breach and fulfillment of the psychological contract. A comparison of traditional and expanded views. *Personnel Psychology*, 56: 895– 934.
- Lambert, L. S., Tepper, B. J., Carr, J. C., Holt, D. T., Barelka, A. J. 2012. Forgotten but not gone: An examination of fit between leader consideration and initiating structure needed and received. *Journal of Applied Psychology*, 97: 913–930.
- Langfred, C. W., & Moye, N. A. 2004. Effects of task autonomy on performance: An extended model considering motivational, informational, and structural mechanisms. *Journal of Applied Psychology*, 89: 934-945.
- Lau, D. C., & Lam, L. W. 2008. Effects of trust and being trusted on team citizenship behavior in chain stores. *Asian Journal of Social Psychology*, 11: 141–149.
- Lau, D. C., Lam, L. W., & Wen, S. S. 2014. Examining the effects of feeling trusted by supervisors in the workplace: A self-evaluative perspective. *Journal of Organizational Behavior*, 35: 112–127.

Le	San Franciso: Jossey-Bass. eary, M. R., & Baumeister, R. F. 2000. The nature and function of self-esteem: Sociomete
LC	theory. In M. P. Zanna (Ed.), Advances in experimental social psychology, vol. 32. San
	Diego, CA: Academic Press.
Le	e, K., & Allen, N. J. 2002. Organizational citizenship behavior and workplace deviance: Trole of affect and cognitions. <i>Journal of Applied Psychology</i> , 87: 131–142.
	Pine, J. A., Podsakoff, N. P., & LePine, M. A. 2005. A meta-analytic test of the challenge stressor-hindrance stressor framework: An explanation for inconsistent relationships an stressors and performance. <i>Academy of Management Journal</i> , 48: 764–775.
Le	eventhal, G. S. 1976a. The distribution of rewards and resources in groups and organizatio In L. Berkowitz & E. Walster (Eds.), <i>Advances in experimental social psychology</i> , vol. 91–131. New York: Academic Press.
Le	eventhal, G. S. 1976b. Fairness in social relationships. In W. Thibaut, J. T. Spence, & R. C. Carson (Eds.), <i>Contemporary topics in social psychology</i> : 211–239. Morristown, NJ:
-	General Learning Press.
Le	eventhal, G. S. 1980. What should be done with equity theory? New approaches to the stud fairness in social relationships. In K. Gergen, M. A. Greenberg, & R. Willis (Eds.), <i>Soc</i>
т.	exchange: Advances in theory and research: 27–55. New York: Plenum.
Le	eventhal, G. S., Karuza, J., & Fry, W. R. 1980. Beyond fairness: A theory of allocation
	preferences. In G. Mikula (Ed.), <i>Justice and social interaction:</i> 167–218. New York: Springer-Verlag.
Le	wicki, R. J., & Bunker, B. B. 1996. Developing and maintaining trust in work relationship
	R. M. Kramer & T. R. Tyler (Eds.), Trust in organizations: Frontiers of theory and
	research: 114–139. Thousand Oaks, CA: Sage.
Li	den, R. C., & Graen, G. 1980. Generalizability of the Vertical Dyad Linkage model of
	leadership. Academy of Management Journal, 23: 451-465.
Li	den, R. C., Wayne, S. J., & Stilwell, D. 1993. A longitudinal study on the early developmed
т:	leader-member exchanges. <i>Journal of Applied Psychology</i> , 78: 662-674.
LI	nd, E. A. 2001. Fairness heuristic theory: Justice judgments as pivotal cognitions in organizational relations. In J. Greenberg & R. Cropanzano (Eds.), <i>Advances in</i>
т	organizational justice: 56–88. Stanford, CA: Stanford University Press.
Ly	ru, S. C., & Ferrin, D. L. 2018. Determinants, consequences, and functions of interpersona trust within organizations: What is the empirical evidence? In R. Searle, A. M. Nienabe S. Sitkin (Eds.), <i>The Routledge companion to trust:</i> 65–104). London, UK: Routledge.
	acKenzie, S. B., Podsakoff, P. M., & Podsakoff, N. P. 2011. Construct measurement and validation procedures in MIS and behavioral research: Integrating new and existing techniques. <i>MIS Quarterly</i> , 35: 293-334.
M	acKenzie, S. B., Podsakoff, P. M., & Fetter, R. 1991. Organizational citizenship behavior objective productivity as determinants of managerial evaluations of salespersons'
M	performance. Organizational Behavior and Human Decision Processes, 50: 123–150. ael, F., & Ashforth, B. E. 1992. Alumni and their alma mater: a partial test of the reformul model of organizational identification. Journal of Organizational Behavior, 13: 103–1
M	atta, F. K., Scott, B. A., Koopman, J., & Conlon, D. E. 2015. Does seeing "eye to eye" aff
	work engagement and organizational citizenship behavior? A role theory perspective on
	LMX agreement. Academy of Management Journal, 58: 1686–1708.

- Mayer, R. C., Davis, J. H., & Schoorman, F. D. 1995. An integrative model of organizational trust. *Academy of Management Review*, 20: 709–734.
- McClelland, D. C. 1961. *The achieving society*. Princeton, NJ: Van Nostrand.
- McEvily, B., & Tortoriello, M. 2011. Measuring trust in organisational research: Review and recommendations. *Journal of Trust Research*, 1: 23–63.
- Meyer, J. P., Allen, N. J., & Smith, C. A. 1993. Commitment to organizations and occupations: Extension and test of a three-component conceptualization. *Journal of Applied Psychology*, 78: 538–551.
- Mishra, A. K. 1996. Organizational responses to crisis: The centrality of trust. In R. M. Kramer & T. R. Tyler (Eds.), *Trust in organizations: Frontiers of theory and research*: 261–287. Thousand Oaks, CA: Sage.
- Mishra, A. K., & Mishra, K. E. 2012. Positive organizational scholarship and trust in leaders. In K. S. Cameron & G. M. Spreitzer (Eds.), *The Oxford handbook of positive organizational scholarship*: 449–461. New York: Oxford University Press.
- Moorman, R. H. 1991. Relationship between organizational justice and organizational citizenship behaviors: Do fairness perceptions influence employee citizenship? *Journal of Applied Psychology*, 76: 845–855.
- Motowidlo, S. J., Packard, J. S., & Manning, M. R. 1986. Occupational stress: Its causes and consequences for job performance. *Journal of Applied Psychology*, 71: 618-629.
- Nisbett, R. E., & Ross, L. 1980. *Human inference: Strategies and shortcomings of human judgment*. Engle wood Cliffs, NJ: Prentice Hall.
- Organ, D. W. 1990. The motivational basis of organizational citizenship behavior. In L. L. Cummings & B. M. Staw (Eds.), *Research in organizational behavior*, vol. 12: 43–72. Greenwich, CT: JAI Press.
- Organ, D. W., & Konovsky, M. 1989. Cognitive versus affective determinants of organizational citizenship behavior. *Journal of Applied Psychology*, 74: 157-164.
- Pfeffer, J. 1998. *The human equation: Building profits by putting people first*. Boston: Harvard Business School Press.
- Podsakoff, P. M., MacKenzie, S. B., Moorman, R. H., & Fetter, R. 1990. Transformational leader behaviors and their effects on followers' trust in leader, satisfaction, and organizational citizenship behaviors. *Leadership Quarterly*, 1: 107–142.
- Pyszczynski, T, & Greenberg, J. 1987. Toward and integration of cognitive and motivational perspectives on social inference: A biased hypothesis-testing model. In L. Berkowitz (Ed.), *Advances in experimental social psychology* vol. 20: 297–340. New York: Academic Press.
- Rodell, J. B., Colquitt, J. A., & Baer, M. D. 2017. Is adhering to justice rules enough? The role of charismatic qualities in perceptions of supervisors' overall fairness. *Organizational Behavior and Human Decision Processes*, 140: 14–28.
- Ross, L. 1977. The intuitive psychologist and his shortcomings: Distortions in the attribution process. In L. Berkowitz (Ed.), *Advances in experimental social psychology*, vol. 10: 173– 220. New York: Academic Press.
- Rousseau, D. M., Sitkin, S. B., Burt, R. S., & Camerer, C. 1998. Not so different after all: A cross-discipline view of trust. *Academy of Management Review*, 23: 393–404.
- Rupp, D. E., Shapiro, D. L., Folger, R., Skarlicki, D. P., & Shao, R. 2017. A critical analysis of the conceptualization and measurement of "organizational justice": Is it time for reassessment? *Academy of Management Annals*, 11: 919–959.
- Sherf, E. N., Venkataramani, V., & Gajendran, R. S. 2019. Too busy to be fair? The effect of

Spre	ner, D., Dietz, G., & Weibel, A. 2014. The dark side of trust: When trust becomes a 'poisoned chalice.' <i>Organization</i> , 21: 206–224.
-	
	itzer, G. M., 1995. Psychological empowerment in the workplace: Dimensions,
	measurement, and validation. <i>Academy of Management Journal</i> , 38: 1442–1465.
	itzer, G. M., & Mishra, A. K. 1999. Giving up control without losing control: Trust and i substitutes' effects on managers' involving employees in decision making. <i>Group &</i>
	Organization Management, 24: 155–187.
	per, B. J., Dimotakis, N., Lambert, L. S., Koopman, J., Matta, F. K., Park, H. M., & Goo, 2018. Examining follower responses to transformational leadership from a dynamic, persenvironment fit perspective. <i>Academy of Management Journal</i> , 61: 1343–1368.
	blom, K., & Kazemi, A. 2015. Distributive justice. In R. S. Cropanzano & M. L. Ambros
	(Eds.), <i>The Oxford Handbook of Justice in the Workplace</i> : 15–50. Oxford University
	Press.
	hress, E. E., Labianca, G., Brass, D. J., Kass, E., & Scholten, L. 2003. The role of
	instrumental and expressive social ties in employees' perceptions of organizational justice Organization Science , 14: 738–753.
van '	Vianen, A. E. 2018. Person-environment fit: A review of its basic tenets. Annual Review
	Organizational Psychology and Organizational Behavior, 5: 75–101.
	kataramani, V., & Dalal, R. S. 2007. Who helps and harms whom? Relational antecedent
	interpersonal helping and harming in organizations. <i>Journal of Applied Psychology</i> , 92: 952–966.
	el, R. M., Rodell, J. B., & Lynch, J. W. 2016. Engaged and productive misfits: How job crafting and leisure activity mitigate the negative effects of value incongruence. <i>Academ</i> . <i>Management Journal</i> , 59: 1561–1584.
Wils	on, K. S., Baumann, H. M., Matta, F. K., Ilies, R., & Kossek, E. E. 2018. Misery loves company: An investigation of couples' interrole conflict congruence. <i>Academy of</i>
	Management Journal. on, K. S., DeRue, D. S., Matta, F. K., Howe, M., Conlon, D. E. 2016. Personality similar
	in negotiations: Testing the dyadic effects of similarity in interpersonal traits and the use emotional displays on negotiation outcomes. <i>Journal of Applied Psychology</i> , 101: 1405- 1421.
	ng, Y., LePine, J. A., Buckman, B. R., & Wei, F. 2014. It's not fair or is it? The role of
	justice and leadership in explaining work stressor–job performance relationships. <i>Acader</i> of <i>Management Journal</i> , 57: 675-697.
	ng, Z., Wang, M., & Shi, J. Q. 2012. Leader-follower congruence in proactive personality and work outcomes: The mediating role of leader-member exchange. <i>Academy of</i>
	Management Journal, 55: 111–130.

	Variable	Mean	SD	1	2	3	4	5	6	7	8	9	10	11	12	13
1.	Need Consideration	3.96	0.76	(.89)												
2.	Distributive Justice	3.55	1.07	.41*	(.96)											
3.	Procedural Justice	3.54	0.83	.54*	.62*	(.88)										
4.	Informational Justice	3.78	0.79	.66*	.52*	.71*	(.85)									
5.	Interpersonal Justice	4.27	0.78	.58*	.40*	.52*	.66*	(.86)								
6.	Equality Rule Adherence	3.16	0.99	.25*	.25*	.35*	.30*	.26*	(.93)							
7.	Individualized Consideration	3.69	0.77	.60*	.34*	.54*	.63*	.50*	.34*	(.78)						
8.	Leader-Member Exchange	3.82	0.72	.64*	.44*	.66*	.73*	.58*	.37*	.73*	(.89)					
9.	Perceived Organizational Support	3.59	0.79	.51*	.46*	.50*	.43*	.28*	.23*	.46*	.49*	(.88)				
10.	Organizational Commitment	3.30	0.99	.39*	.26*	.36*	.31*	.27*	.19*	.44*	.43*	.57*	(.89)			
11.	Autonomy Need Fulfillment	3.72	0.86	.56*	.42*	.54*	.57*	.52*	.24*	.57*	.67*	.56*	.47*	(.75)		
12.	Relatedness Need Fulfillment	3.30	0.92	.60*	.43*	.53*	.52*	.41*	.29*	.66*	.67*	.57*	.58*	.70*	(.86)	
13.	Competence Need Fulfillment	4.25	0.75	.31*	.22*	.25*	.35*	.42*	.15*	.21*	.38*	.40*	.23*	.58*	.44*	(.87)

TABLE 1 Need Consideration Nomological Network: Means, Standard Deviations, and Correlations ^a

^a N = 229. Coefficient alphas are on the diagonal.

**p* < .05

	Variable	Mean	SD	1	2	3	4	5	6
1.	Trust Received	5.22	1.21	(.87)					
2.	Trust Wanted	5.61	1.07	.52*	(.88)				
3.	Overall Fairness	4.20	0.84	.11	.12*	(.97)			
4.	Task Performance	4.39	0.62	.17*	.06	.15*	(.89)		
5.	Citizenship Behavior	4.47	0.61	.08	.04	.20*	.62*	(.85)	
6.	Need Consideration	4.06	0.82	.22*	.12*	.66*	.17*	.27*	(.92)

 TABLE 2 Study 1: Means, Standard Deviations, and Correlations ^a

a N = 291 to 342 employees. Coefficient alphas are on the diagonal.

* *p* < .05

		erall mess	Task Performance	Citizenship Behavior	
Variable	Model 1	Model 2	Model 3	Model 4	
Constant	4.20*	4.17*	3.95*	3.84*	
Polynomial Terms					
b_1 Trust Received (<i>R</i>)	.04	.05	.12*	.05	
b ₂ Trust Wanted (W)	.07	.09	05	.01	
$b_3 R^2$		03	.02	.02	
$b_4 R \times W$.09*	.00	.01	
$b_5 W^2$.01	01	.01	
Mediators					
Overall Fairness			.10*	.14*	
Variance Explained					
R^2	.02	.04	.05	.05	
ΔR^2		.03*			
Congruence Line $(R = W)$					
Slope $(b_1 + b_2)$.14*			
Curvature $(b_3 + b_4 + b_5)$.07			
Incongruence Line $(R = -W)$					
Slope $(b_1 - b_2)$		04			
Curvature $(b_3 - b_4 + b_5)$		11*			
F for the 3 quadratic terms		3.08*			

TABLE 3 Study 1: Polynomial Regression of Overall Fairness on Trust (In)congruenceand Regression of Downstream Outcomes on Overall Fairness ^a

^a N = 291 to 342 employees. Parameters are unstandardized. Parameters relevant to hypothesis tests are **bolded**. * p < .05

	Need Con	sideration	Task Performance	Citizenship Behavior	
Variable	Model 1	Model 2	Model 3	Model 4	
Constant	4.06*	4.10*	3.90*	3.58*	
Polynomial Terms					
b_1 Trust Received (<i>R</i>)	.15*	.11*	.11*	.04	
b ₂ Trust Wanted (W)	.00	.03	04	.01	
$b_3 R^2$		08*	.03	.03	
$b_4 R \times W$.08*	.00	.00	
$b_5 W^2$.02	01	.01	
Mediators					
Need Consideration			.11*	.20*	
Variance Explained					
R^2	.05	.08	.05	.09	
ΔR^2		.03*			
Congruence Line $(R = W)$					
Slope $(b_1 + b_2)$.14*			
Curvature $(b_3 + b_4 + b_5)$.02			
Incongruence Line $(R = -W)$					
Slope $(b_1 - b_2)$.08			
Curvature $(b_3 - b_4 + b_5)$		14*			
F for the 3 quadratic terms		3.16*			

TABLE 4 Study 1: Polynomial Regression of Need Consideration on Trust (In)congruence and Regression of Downstream Outcomes on Need Consideration ^a

^a N = 291 to 342 employees. Parameters are unstandardized. Parameters relevant to hypothesis tests are **bolded**. * p < .05

TABLE 5 Study 2: Manipulation Passages for Trust Wanted and Trust Received

Trust Wanted

High

Beginning with what you want, you generally want your supervisor to rely on your work-related judgments, skills, and abilities. You want your supervisor to depend on you to handle important issues on his behalf. Also, you want your supervisor to rely on you to present his work to others. In difficult situations, you want your supervisor to depend on you to back him up.

Low

Beginning with what you want, you generally do not want your supervisor to rely on your work-related judgments, skills, and abilities. You do not want your supervisor to depend on you to handle important issues on his behalf. Also, you do not want your supervisor to rely on you to present his work to others. In difficult situations, you do not want your supervisor to depend on you to back him up.

Trust Received

High

Turning to what you actually receive, your supervisor frequently relies on your work-related judgments, skills, and abilities. Your supervisor regularly depends on you to handle important issues on his behalf. Also, your supervisor frequently relies on you to present his work to others. In difficult situations, your supervisor often depends on you to back him up.

Low

Turning to what you actually receive, your supervisor almost never relies on your work-related judgments, skills, and abilities. Your supervisor rarely depends on you to handle important issues on his behalf. Also, your supervisor almost never relies on you to present his work to others. In difficult situations, your supervisor very infrequently depends on you to back him up.

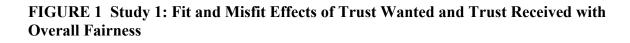
TABLE 6 Study 2: Means Across Conditions and Mean Differences Among Conditions ^a

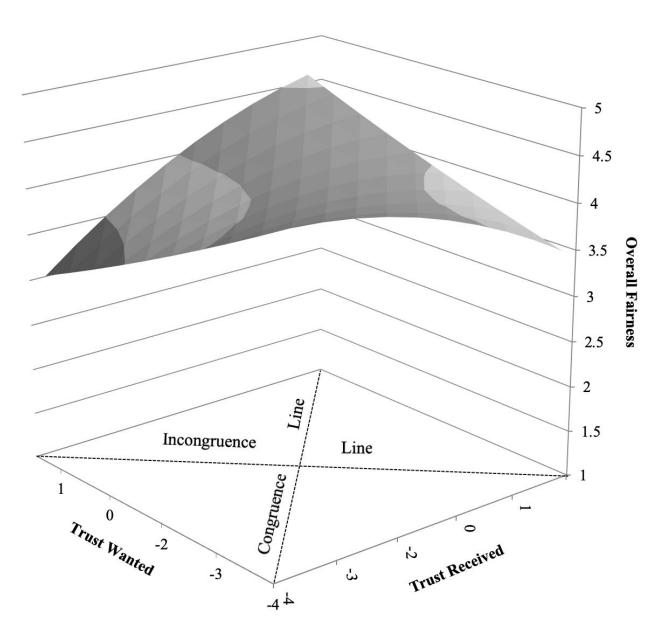
		Overall Fairness						
	_	Mean	Hypoth Mean Dif	Hypothesis 2: Mean Difference				
	_		Vs. Deficiency	Vs. Excess	Vs. Low x Low			
Congruonae	High Trust Wanted x High Trust Received	4.24	1.99*	1.88*	.68*			
Congruence	Low Trust Wanted x Low Trust Received	3.56	1.31*	1.20*	-			
Deficiency	High Trust Wanted x Low Trust Received	2.25	-	-	-			
Excess	Low Trust Wanted x High Trust Received	2.36	-	-	-			
			Need Cor	nsideration				
	_	Mean	Hypoth Mean Difi		Hypothesis 2: Mean Difference			

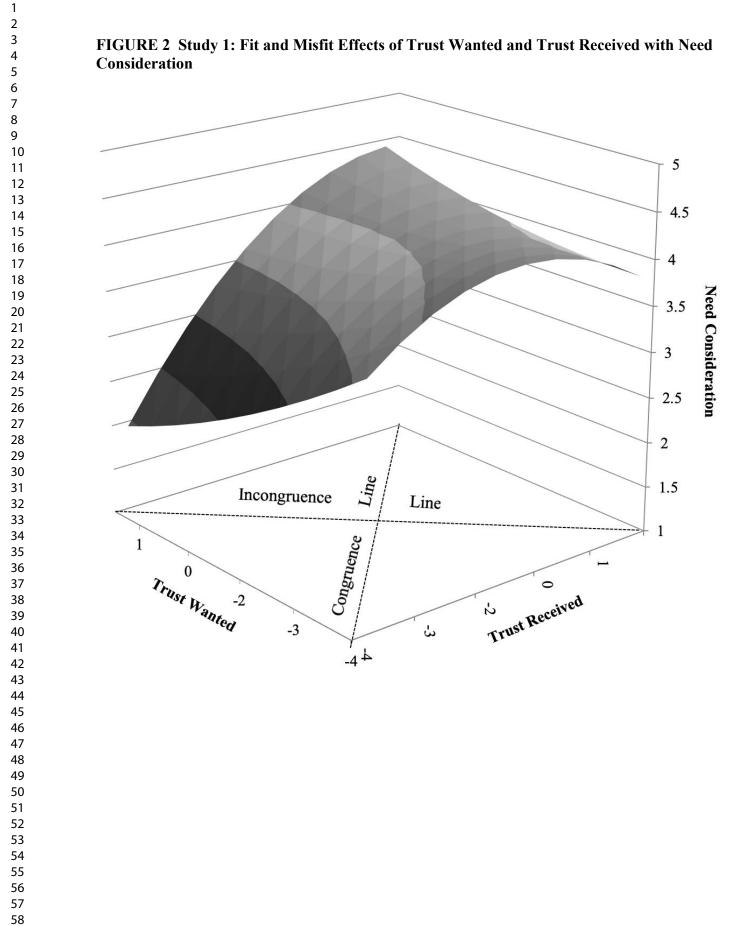
	_	Mean	Hypoth Mean Diff	Hypothesis 2: Mean Difference	
			Vs. Deficiency	Vs. Excess	Vs. Low x Low
Congruonae	High Trust Wanted x High Trust Received	4.16	2.25*	2.15*	.71*
Congruence	Low Trust Wanted x Low Trust Received	3.45	1.54*	1.44*	-
Deficiency	High Trust Wanted x Low Trust Received	1.91	-	-	-
Excess	Low Trust Wanted x High Trust Received	2.01	-	-	-

 a N = 225. Significance levels of the mean differences were tested using post hoc pairwise comparisons with the Sidak adjustment.

* *p* < .05







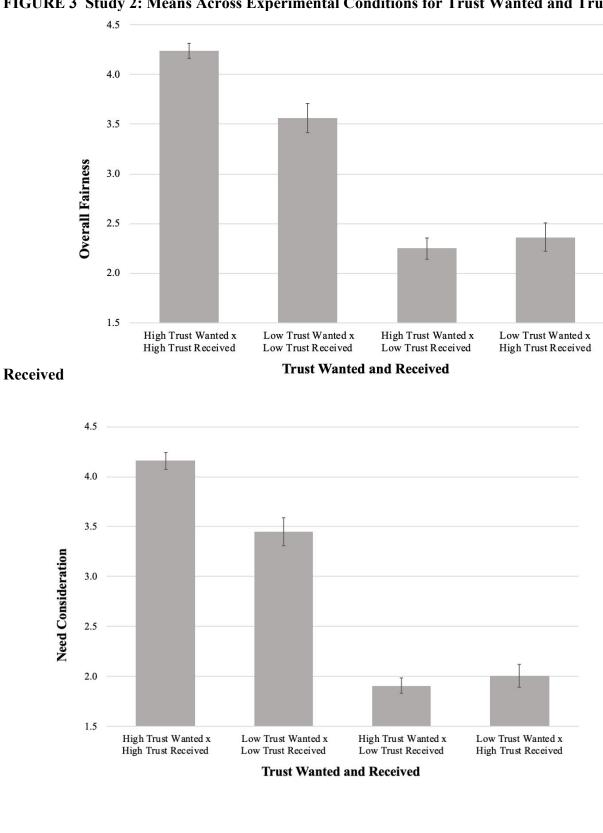
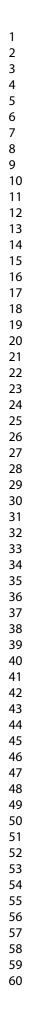


FIGURE 3 Study 2: Means Across Experimental Conditions for Trust Wanted and Trust



Biographical Sketches

Michael D. Baer (mikebaer@asu.edu) is an associate professor in the Department of Management and Entrepreneurship at Arizona State University's W. P. Carey School of Business. He received his PhD from the University of Georgia's Terry College of Business. His research interests include trust, fairness, and emotions.

Emma L. Frank (emma.frank@uga.edu) is a PhD candidate in the Department of Management at the University of Georgia's Terry College of Business. Her research interests include emotions, social exchange relationships, and stress.

Fadel K. Matta (fmatta@uga.edu) is an associate professor in the Department of Management at the University of Georgia's Terry College of Business. He received his PhD from Michigan State University. His research focuses on organizational justice, leader–member exchange, and emotions in the workplace.

Margaret M. Luciano (margaret.luciano@asu.edu) is an assistant professor in the Department of Management and Entrepreneurship at Arizona State University's W. P. Carey School of Business. She received a PhD in management from the University of Connecticut. Her research focuses on teams, multiteam systems, and intergroup dynamics, with a particular emphasis on healthcare settings.

Ned Wellman (ned_wellman@asu.edu) is an assistant professor in the Department of Management and Entrepreneurship at Arizona State University's W. P. Carey School of Business. He received his PhD from the University of Michigan in Management and Organizations. His research explores how formal hierarchy interacts with psychological and interpersonal processes to influence leadership emergence and effectiveness.